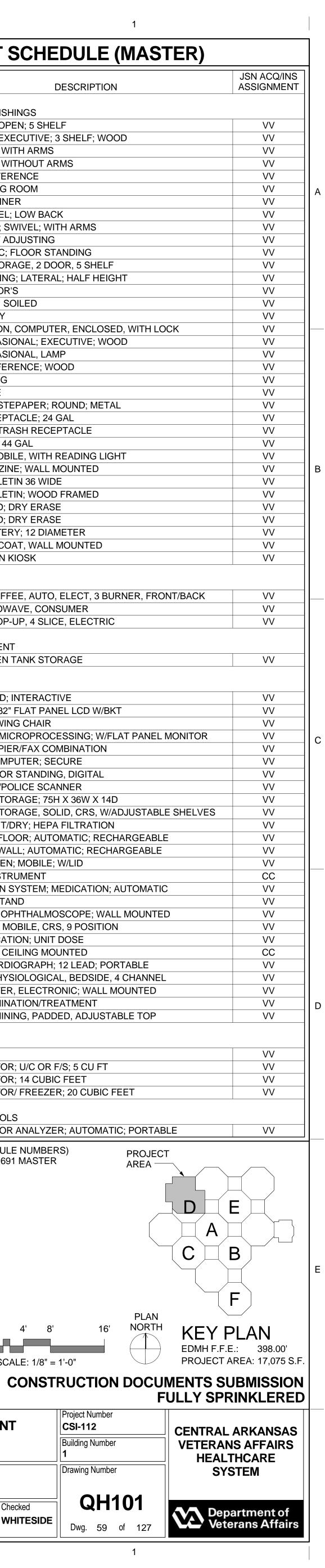
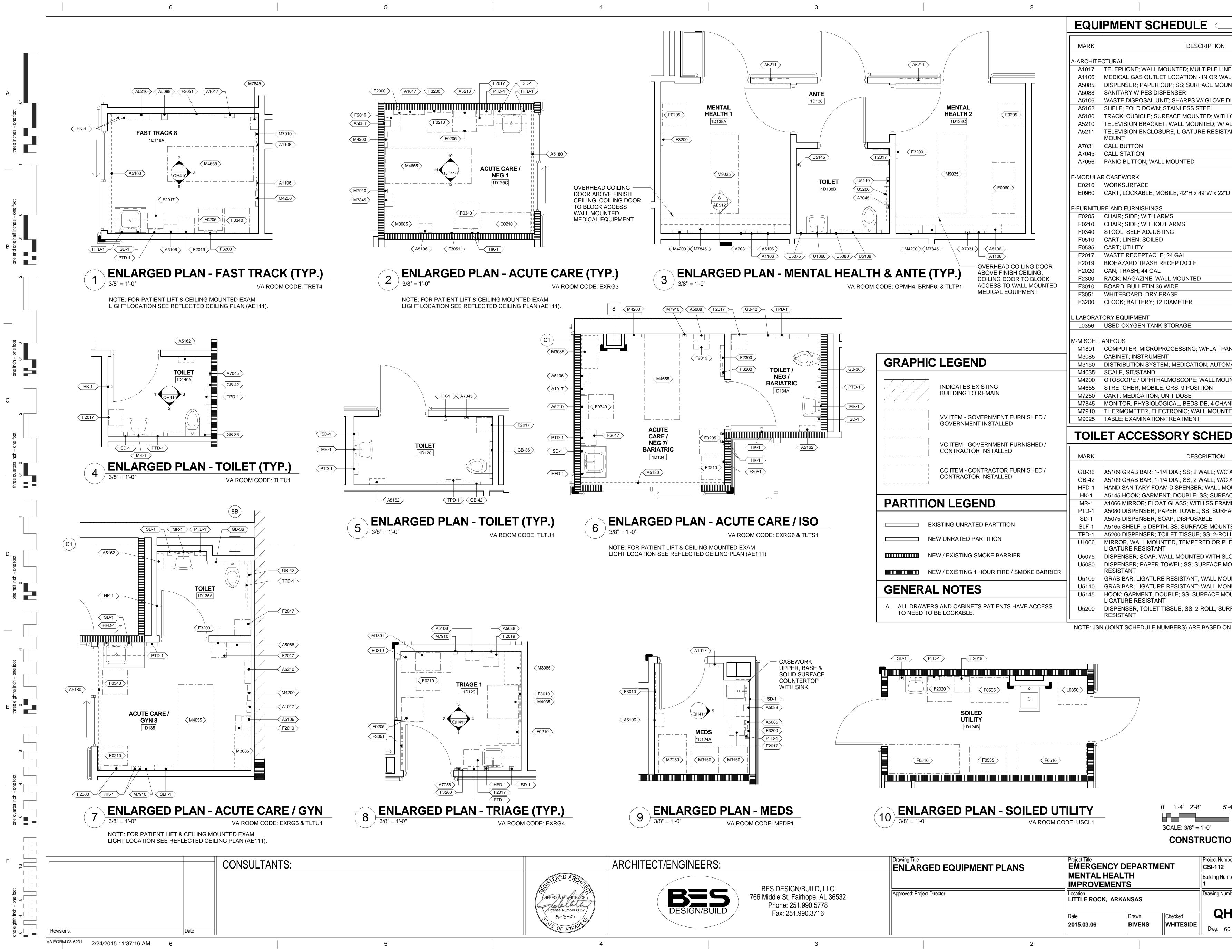


Bà

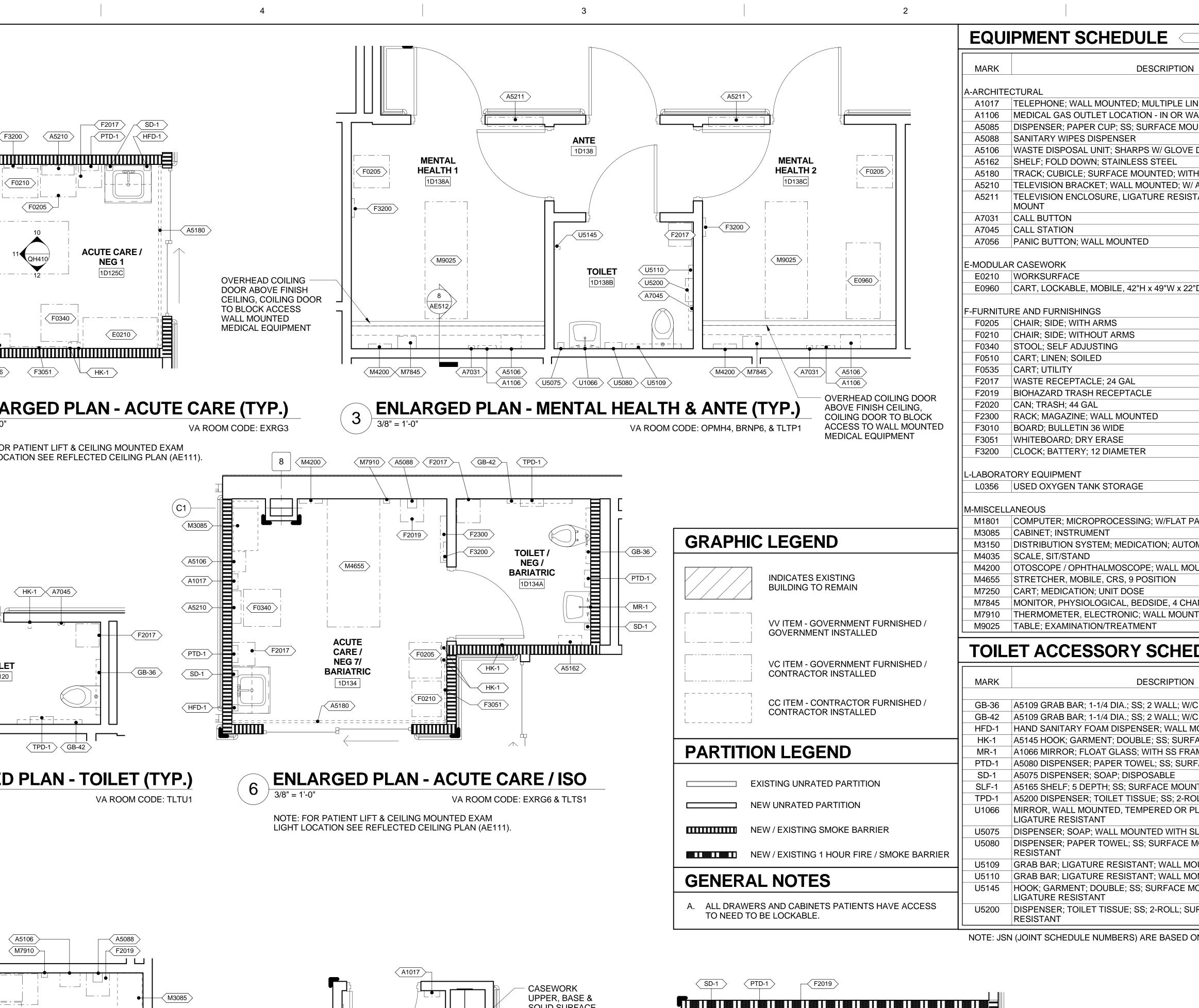
EQUIPMENT SCHEDULE (MASTER)			IPMENT SCHEDULE (
MARK DESCRIPTION	JSN ACQ/INS ASSIGNMENT	MARK	DESCRIPTION
ARCHITECTURAL		F-FURNITU	RE AND FURNISHINGS
A1015 TELEPHONE; DESK; MULTIPLE LINE	VV	F0115	BOOKCASE; OPEN; 5 SHELF
A1016 TELEPHONE; DESK; SPEAKER A1017 TELEPHONE; WALL MOUNTED; MULTIPLE LINE	VV VV	F0120 F0205	BOOKCASE; EXECUTIVE; 3 SHELF; WOC CHAIR; SIDE; WITH ARMS
A1035 LOCKER; TRIPLE TIER	VV	F0203	CHAIR; SIDE; WITHOUT ARMS
A1106 MEDICAL GAS OUTLET LOCATION - IN OR WALL	CC	F0220	CHAIR; CONFERENCE
A5085 DISPENSER; PAPER CUP; SS; SURFACE MOUNTED	CC	F0225	CHAIR; DINING ROOM
A5088 SANITARY WIPES DISPENSER A5106 WASTE DISPOSAL UNIT; SHARPS W/ GLOVE DISPENSER	VV VV	F0265 F0280	CHAIR, RECLINER CHAIR; SWIVEL; LOW BACK
A5107 DISPENSER; GLOVE; SURGICAL/EXAMINATION; WALL MNTD	VV	F0300	CHAIR; TASK; SWIVEL; WITH ARMS
A5162 SHELF; FOLD DOWN; STAINLESS STEEL	CC	F0340	STOOL; SELF ADJUSTING
A5180 TRACK; CUBICLE; SURFACE MOUNTED; WITH CURTAIN A5210 TELEVISION BRACKET; WALL MOUNTED; W/ ADJUST ARM	CC VV	F0342 F0465	STOOL; BASIC; FLOOR STANDING CABINET, STORAGE, 2 DOOR, 5 SHELF
A5210 TELEVISION BRACKET, WALL MOUNTED, W/ ADJUST ARM A5211 TELEVISION ENCLOSURE, LIGATURE RESISTANT, PARTIALLY	VV	F0465	CABINET; FILING; LATERAL; HALF HEIGH
RECESSED MOUNT		F0500	CART; JANITOR'S
A6046 ARTWORK, DECORATIVE, WITH FRAME A7031 CALL BUTTON	VV CC	F0510	CART; LINEN; SOILED
A7031 CALL BOTTON A7045 CALL STATION	CC	F0535 F0690	CART; UTILITY WORKSTATION, COMPUTER, ENCLOSE
A7056 PANIC BUTTON; WALL MOUNTED	VV	F0725	TABLE; OCCASIONAL; EXECUTIVE; WOC
		F0740	TABLE, OCCASIONAL, LAMP
MODULAR CASEWORK E0210 WORKSURFACE	VV	F0755 F0795	TABLE; CONFERENCE; WOOD TABLE; DINING
E0945 CART; MOBILE WITH ADJUSTABLE SHELVES; 38H X 36W X 27D	VV	F0795	WORK TABLE
E0954 CART; EMERGENCY; MOBILE; 36H X 36W X 28D	VV	F2000	BASKET; WASTEPAPER; ROUND; METAL
E0960 CART, LOCKABLE, MOBILE, 42"H x 49"W x 22"D	VV	F2017	WASTE RECEPTACLE; 24 GAL
FURNITURE		F2019 F2020	BIOHAZARD TRASH RECEPTACLE CAN; TRASH; 44 GAL
F0305 CHAIR; WAITING ROOM; SINGLE	VV	F2020	LECTERN, MOBILE, WITH READING LIGH
		F2300	RACK; MAGAZINE; WALL MOUNTED
·/////////////////////////////////////		F3010	BOARD; BULLETIN 36 WIDE
		F3025 F3050	BOARD; BULLETIN; WOOD FRAMED WHITEBOARD; DRY ERASE
		F3051	WHITEBOARD; DRY ERASE
		F3200	CLOCK; BATTERY; 12 DIAMETER
		F3230 F4536	RACK, HAT / COAT, WALL MOUNTED
			IEQUIPMENT
		K1552 K4665	BREWER, COFFEE, AUTO, ELECT, 3 BUF OVEN, MICROWAVE, CONSUMER
ACUTE		K4005 K8250	TOASTER, POP-UP, 4 SLICE, ELECTRIC
CARE 13			
		L0356	USED OXYGEN TANK STORAGE
TOILET		M-MISCELL	ANEOUS
		M0011	SMARTBOARD; INTERACTIVE
		M0500	TELEVISION 32" FLAT PANEL LCD W/BK
		M1410 M1801	BLOOD DRAWING CHAIR COMPUTER; MICROPROCESSING; W/FL
CARE 14		M1810	PRINTER/COPIER/FAX COMBINATION
1D143		M1813	PRINTER; COMPUTER; SECURE
		M1840 M1844	COPIER, FLOOR STANDING, DIGITAL AMBULANCE/POLICE SCANNER
		M2050	SHELVING; STORAGE; 75H X 36W X 14D
DRRIDOR ACUTE		M2080	SHELVING, STORAGE, SOLID, CRS, W/A
		M2600	VACUUM; WET/DRY; HEPA FILTRATION
		M2650 M2650.1	SCRUBBER; FLOOR; AUTOMATIC; RECH SCRUBBER; WALL; AUTOMATIC; RECHA
		M3070	HAMPER; LINEN; MOBILE; W/LID
ACUTE		M3085	CABINET; INSTRUMENT
		M3150	DISTRIBUTION SYSTEM; MEDICATION; A
		M4035 M4200	SCALE, SIT/STAND OTOSCOPE / OPHTHALMOSCOPE; WALI
		M4200 M4655	STRETCHER, MOBILE, CRS, 9 POSITION
		M7250	CART; MEDICATION; UNIT DOSE
		M7405	EXAM LIGHT, CEILING MOUNTED
		M7710 M7845	ELECTROCARDIOGRAPH; 12 LEAD; POR MONITOR, PHYSIOLOGICAL, BEDSIDE, 4
HEALTH 4		M7910	THERMOMETER, ELECTRONIC; WALL M
		M9025	TABLE; EXAMINATION/TREATMENT
		M9050	TABLE, EXAMINING, PADDED, ADJUSTA
(TELE) (SIGNAL)		R-REFRIGE	RATION
		R5234	ICE MAKER
SHOWER ID106B		R6200	REFRIGERATOR; U/C OR F/S; 5 CU FT
- PHYSICIANS		R7000	REFRIGERATOR; 14 CUBIC FEET
		R7250	REFRIGERATOR/ FREEZER; 20 CUBIC F
		T-SHOP EC T0015	QUIPMENT / TOOLS DEFIBRILLATOR ANALYZER; AUTOMATI
		NOTE: JSN	(JOINT SCHEDULE NUMBERS)
8 QH404		ARE BASED	O ON MIL-STD 1691 MASTER T LIST
PSYCH			
			0 4' 8' 16'
			0 4' 8' 16' SCALE: 1/8" = 1'-0"

	Drawing Title OVERALL EQUIPMENT PLAN	Project Title EMERGENCY DEPARTMENT MENTAL HEALTH IMPROVEMENTS Location LITTLE ROCK, ARKANSAS		IENT	Building Numbe	
LD, LLC e, AL 36532 .5778 8716	Approved: Project Director					
		Date 2015.03.06	Drawn BIVENS	Checked WHITESIDE	QH Dwg. 59	



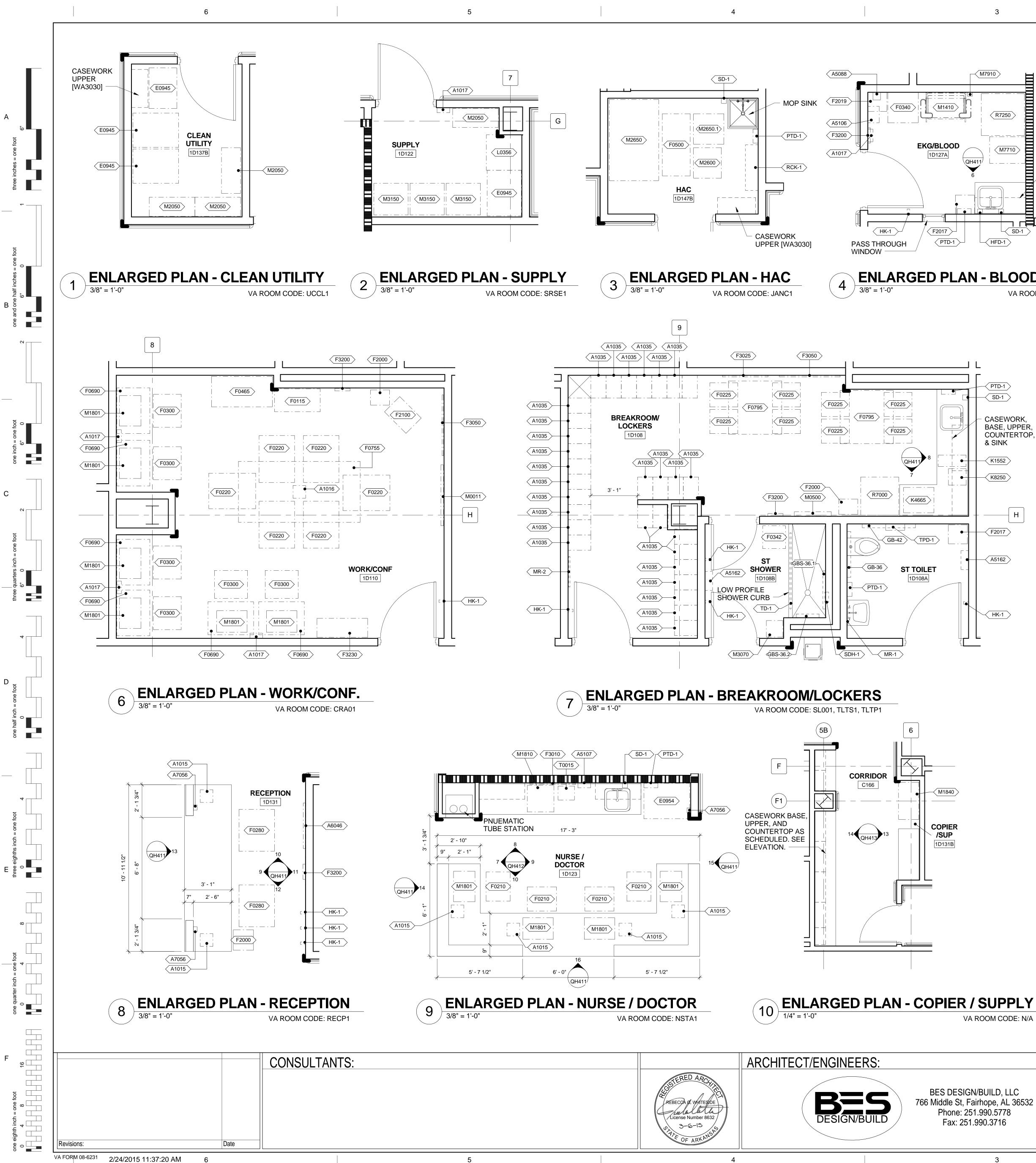






	Drawing Title ENLARGED EQUIPMENT PLANS	Project Title EMERGENCY DEPARTMENT		IENT	Project Number CSI-112	
LD, LLC e, AL 36532 5778 716		MENTAL HEALTH IMPROVEMENTS			Building Number	
	Approved: Project Director	Location LITTLE ROCK, ARKANSAS			Drawing Numbe	
		Date 2015.03.06	Drawn BIVENS	Checked WHITESIDE	QH4 Dwg. 60	

$\overline{}$		٦
	JSN ACQ/INS	
	ASSIGNMENT	
-		
L	VV CC	
ITED	CC VV	
SPENSER	VV	
CURTAIN	CC CC	4
DJUST ARM	VV	
NT, PARTIALLY RECESSED	VV	
	CC CC	
	VV	
	VV VV	
	V V	
	VV	
	VV	
	VV VV	
	VV VV	
	VV	
	VV VV	E
	VV	
	VV VV	
	VV	
NEL MONITOR	VV	
ATIC	CC VV	
	VV	
NTED	VV VV	
INEL	VV VV	
ED	VV	
	VV	
ULE		
	JSN ACQ/INS	
	ASSIGNMENT	
ACCESSIBLE ACCESSIBLE	CC CC	
UNTED	VV	
CE MOUNTED	CC CC	
CE MOUNTED	VV	
ED	VV CC	
L; SURFACE MOUNTED EXIGLASS, WITH SS FRAME,	VV CC	
OPED TOP DUNTED; LIGATURE	VV VV	
INTED; W/C ACCESSIBLE	CC	
IUTED; W/C ACCESSIBLE	CC	
UNTED; COLLAPSABLE	CC	
FACE MOUNTED; LIGATURE	VV	
MIL-STD 1691 MASTER EQU	IPMENT LIST	
	3	E
4" NORTH 4" NORTH A" NORTH D A C E PLAN A" NORTH EDMH F.F.E. PROJECT AN ON DOCUMENTS SU FULLY SPR	LAN .: 398.00' REA: 17,075 S.F. BMISSION	E
A" NORTH A" NORTH A" NORTH C EDMH F.F.E. PROJECT AN PLAN KEY P EDMH F.F.E. PROJECT AN ON DOCUMENTS SU FULLY SPR er Der CENTRAL A VETERANS HEALT	LAN .: 398.00' REA: 17,075 S.F. BMISSION	E
A" OPLAN C O C O C O C O C O C O C O C O C O C	LAN 398.00' REA: 17,075 S.F. BMISSION INKLERED ARKANSAS SAFFAIRS HCARE TEM	E
PLAN A" NORTH A" NORTH A" NORTH A" NORTH CENTRAL PROJECT AN PLAN KEY P EDMH F.F.E. PROJECT AN CENTRAL A VETERANS HEALT SYS	LAN 398.00' REA: 17,075 S.F. BMISSION INKLERED ARKANSAS S AFFAIRS HCARE	E





2			
	EQU	IPMENT SC	
	MARK		DESCRIPTI
	A-ARCHIT	ECTURAL	
	A1015 A1017	TELEPHONE; DESK	(; MULTIPLE LINE . MOUNTED; MULTIPLE
	A1035	LOCKER; TRIPLE T	
	A5088	SANITARY WIPES D	
	A5106		UNIT; SHARPS W/ GLC
	A5107 A5162		E; SURGICAL/EXAMINA N; STAINLESS STEEL
	A6046		ATIVE, WITH FRAME
15 QH413	A7056	PANIC BUTTON; WA	ALL MOUNTED
CASEWORK BASE, JPPER, AND	 E-MODUL/	AR CASEWORK	
COUNTERTOP AS CORRIDOR	E0945 E0954	CART; MOBILE WIT	H ADJUSTABLE SHEL Y; MOBILE; 36H X 36W
LEVATION.		JRE AND FURNISHING	
	F0115	BOOKCASE; OPEN;	
	F0210	CHAIR; SIDE; WITH	
	F0220 F0225	CHAIR; CONFEREN CHAIR; DINING ROO	
ENLARGED PLAN -	F0225	CHAIR; DINING ROC	
	F0300	CHAIR; TASK; SWIV	EL; WITH ARMS
CODE: LBVP1 5 1/4" = 1'-0" VA ROOM CODE: N/A	F0340	STOOL; SELF ADJU	
	F0342 F0465	STOOL; BASIC; FLC CABINET, STORAG	E, 2 DOOR, 5 SHELF
	F0500	CART; JANITOR'S	, , • • • • • • • • • • •
	F0690		MPUTER, ENCLOSED
	F0755 F0795	TABLE; CONFEREN TABLE; DINING	
	F2000	,	PER; ROUND; METAL
	F2017	WASTE RECEPTAC	,
	F2019 F2100	BIOHAZARD TRASH	
	F3010	BOARD; BULLETIN	WITH READING LIGH
CENEDAL NOTES	F3025	BOARD; BULLETIN;	
GENERAL NOTES	F3050	WHITEBOARD; DRY	
 ALL DRAWERS AND CABINETS PATIENTS HAVE ACCESS TO NEED TO BE LOCKABLE. 	F3200 F3230	CLOCK; BATTERY; RACK, HAT / COAT,	
PARTITION LEGEND	K-KITCHEI		AUTO, ELECT, 3 BURI
	K1552 K4665 K8250	OVEN, MICROWAVI	
			, 4 SLICE, ELECTRIC
NEW UNRATED PARTITION	LO356	TORY EQUIPMENT	NK STORAGE
NEW / EXISTING SMOKE BARRIER			
	M-MISCEL M0011	LANEOUS SMARTBOARD; INT	ERACTIVE
NEW / EXISTING 1 HOUR FIRE / SMOKE BARRIER	M0500		AT PANEL LCD W/BKT
	M1410	BLOOD DRAWING (
GRAPHIC LEGEND	M1801 M1810	COMPUTER; MICRO PRINTER/COPIER/F	OPROCESSING; W/FLA
	M1010 M2050		GE; 75H X 36W X 14D
INDICATES EXISTING BUILDING TO REMAIN	M2600	*	; HEPA FILTRATION
	M2650 M2650.1		R; AUTOMATIC; RECHA AUTOMATIC; RECHA
	M3070	HAMPER; LINEN; M	
VV ITEM - GOVERNMENT FURNISHED / GOVERNMENT INSTALLED	M3150		TEM; MEDICATION; A
	M7710 M7910		RAPH; 12 LEAD; POR LECTRONIC; WALL M
VC ITEM - GOVERNMENT FURNISHED /			
CONTRACTOR INSTALLED	R-REFRIG		
ГJ	R7000 R7250	REFRIGERATOR; 14	4 CUBIC FEET REEZER; 20 CUBIC FE
CC ITEM - CONTRACTOR FURNISHED / CONTRACTOR INSTALLED			
	T-SHOP E T0015	QUIPMENT / TOOLS	IALYZER; AUTOMATIC
TOILET ACCESSORY SCHEDULE			
MARK DESCRIPTION		ISN ACQ/INS	
GB-36 A5109 GRAB BAR; 1-1/4 DIA.; SS; 2 WALL; W/C ACCESSIBLE		CC	
GB-42 A5109 GRAB BAR; 1-1/4 DIA.; SS; 2 WALL; W/C ACCESSIBLE		CC	
GBS-36.1 A5110 GRAB BAR, SHOWER			
GBS-36.2 A5111 GRAB BAR, SHOWER HFD-1 HAND SANITARY FOAM DISPENSER; WALL MOUNTED		CC VV	
HK-1 A5145 HOOK; GARMENT; DOUBLE; SS; SURFACE MOUNTED		CC	
MR-1 A1066 MIRROR; FLOAT GLASS; WITH SS FRAME		CC	
MR-2 A1080 MIRROR; POSTURE; WALL MOUNTED PTD-1 A5080 DISPENSER; PAPER TOWEL; SS; SURFACE MOUNTED		CC VV	
RCK-1 A5135 SHELF; UTILITY W/ MOP/BROOM HOLDERS; SS; SURF M			

NOTE: JSN (JOINT SCHEDULE NUMBERS) ARE BASED ON MIL-STD 1691 MASTER EQUIPMENT LIST

A5185 TRACK, DRAPERY, CEIL/WALL MOUNTED, SINGLE CHANNEL CORD

A5200 DISPENSER; TOILET TISSUE; SS; 2-ROLL; SURFACE MOUNTED

A5075 DISPENSER; SOAP; DISPOSABLE

A5175 SOAP DISH; WITH BAR; SS; RECESSED

SD-1

SDH-1

TD-1

TPD-1

VA ROOM CODE: N/A

0 1'-4" 2'-8" 5'-4" SCALE: 3/8" = 1'-0" CONSTRUCTIO

VV

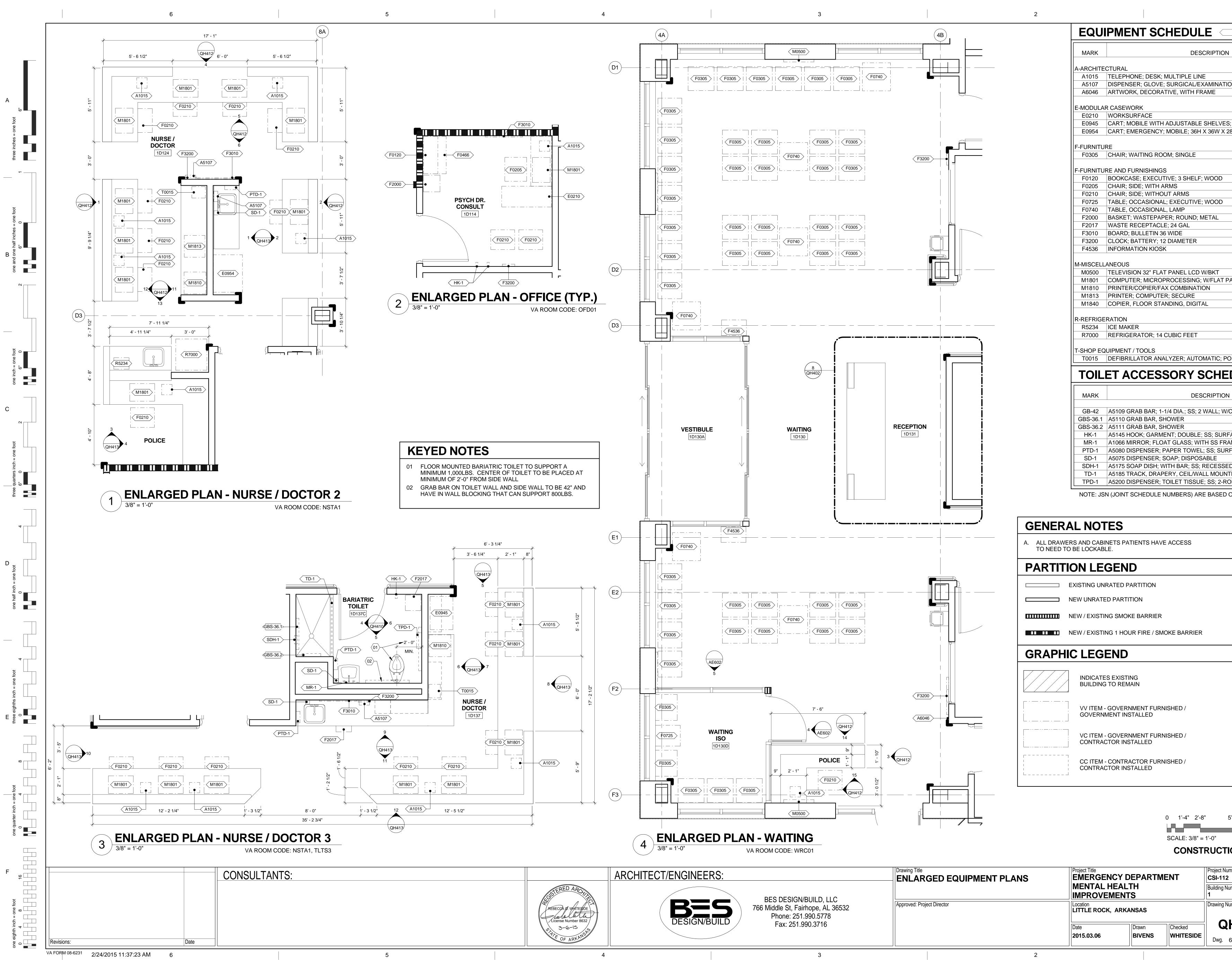
CC

CC

VV


	Drawing Title ENLARGED EQUIPMENT PLANS	Project Title EMERGENCY DEPARTMENT		IENT	Project Number	
LD, LLC e, AL 36532 .5778 9716		MENTAL HEALTH IMPROVEMENTS			Building Numb	
	Approved: Project Director	Location LITTLE ROCK, ARKANSAS			Drawing Numb	
		Date 2015.03.06	Drawn BIVENS	Checked WHITESIDE	QH Dwg. 61	

	JSN ACQ/INS ASSIGNMENT
	VV
	VV
	VV VV
PENSER VALL MNTD	VV VV
	CC VV
	VV
X 36W X 27D	VV
	VV
	VV VV
	VV
	VV VV
	VV VV
	VV
	VV VV
OCK	VV VV
	VV
	VV VV
	VV
	VV VV
	VV VV
	VV VV VV
	V V
DNT/BACK	VV
	VV VV
	VV
	VV VV
	VV
MONITOR	VV VV
	VV VV
E	VV VV
	VV VV
С	VV
	VV VV
	VV VV
BLE	VV
PROJECT	
EDI PRO	EY PLAN MH F.F.E.: 398.00' OJECT AREA: 17,075 S.F. TS SUBMISSION
	Y SPRINKLERED
	ITRAL ARKANSAS
	TERANS AFFAIRS
	IERANS AFFAIRS HEALTHCARE SYSTEM



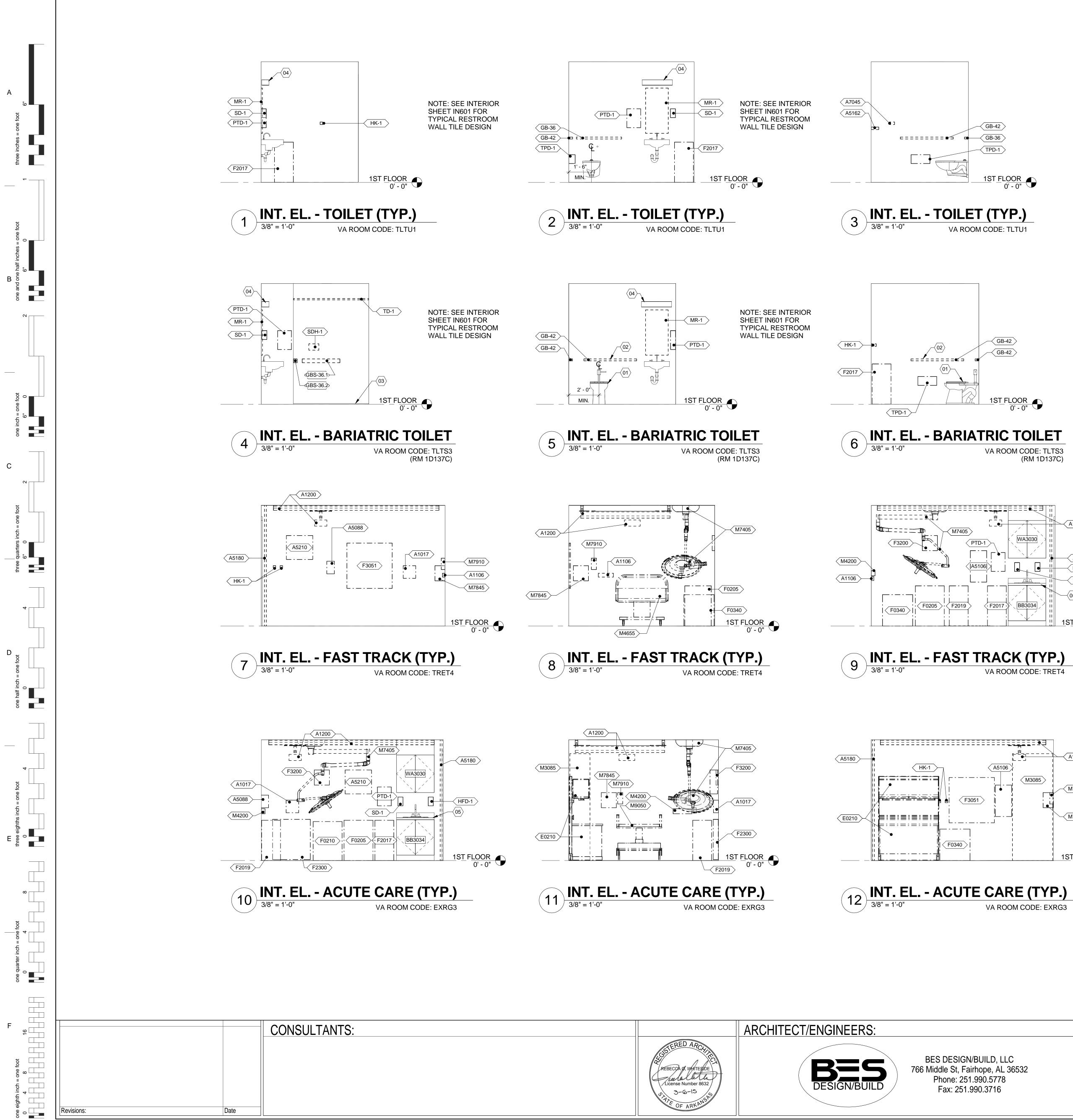
DESCRIPTION		JSN ACQ/INS ASSIGNMEN
PLE LINE ICAL/EXAMINATION; V	WALL MNTD	VV VV
/ITH FRAME		VV
		VV
TABLE SHELVES; 38H	H X 36W X 27D	VV VV
E; 36H X 36W X 28D		VV
GLE		VV
SHELF; WOOD		VV VV
S		VV
UTIVE; WOOD		VV VV
JND; METAL		VV VV
TER		VV VV
		VV
. LCD W/BKT SING; W/FLAT PANE	LMONITOR	VV VV
SINATION IRE		VV VV
DIGITAL		VV
		-
EET		VV VV
AUTOMATIC; PORTA		VV
Y SCHEDU	JLE	
DESCRIPTION		JSN ACQ/INS ASSIGNMEN
SS; 2 WALL; W/C AC	CESSIBLE	CC
		CC CC
JBLE; SS; SURFACE	MOUNTED	CC
S; WITH SS FRAME OWEL; SS; SURFAC	E MOUNTED	CC VV
SPOSABLE ; SS; RECESSED		VV CC
		1
	SINGLE CHANNEL CORD SURFACE MOUNTED	CC VV
ISSUE; SS; 2-ROLL;	SURFACE MOUNTED	VV
ISSUE; SS; 2-ROLL;		VV
ISSUE; SS; 2-ROLL;	SURFACE MOUNTED	VV
ISSUE; SS; 2-ROLL; S) ARE BASED ON N	SURFACE MOUNTED	VV
ISSUE; SS; 2-ROLL;	SURFACE MOUNTED	VV
SSUE; SS; 2-ROLL;	SURFACE MOUNTED	VV
SSUE; SS; 2-ROLL;	SURFACE MOUNTED	VV
TISSUE; SS; 2-ROLL;	SURFACE MOUNTED	VV
ISSUE; SS; 2-ROLL; S) ARE BASED ON N	SURFACE MOUNTED	VV
ISSUE; SS; 2-ROLL; S) ARE BASED ON N	SURFACE MOUNTED	VV
ISSUE; SS; 2-ROLL; S) ARE BASED ON N S	SURFACE MOUNTED	VV
ISSUE; SS; 2-ROLL; S) ARE BASED ON N S	SURFACE MOUNTED	VV
ISSUE; SS; 2-ROLL; S) ARE BASED ON N S	SURFACE MOUNTED	VV
SSUE; SS; 2-ROLL;	SURFACE MOUNTED	VV
ISSUE; SS; 2-ROLL; S) ARE BASED ON N S	SURFACE MOUNTED	VV
ISSUE; SS; 2-ROLL; S) ARE BASED ON N S	SURFACE MOUNTED	VV
ISSUE; SS; 2-ROLL; S) ARE BASED ON N S	SURFACE MOUNTED	VV
SSUE; SS; 2-ROLL;	SURFACE MOUNTED //IL-STD 1691 MASTER EQU	VV
TISSUE; SS; 2-ROLL;	SURFACE MOUNTED AIL-STD 1691 MASTER EQU PROJECT AREA	VV
ISSUE; SS; 2-ROLL; S) ARE BASED ON N S	SURFACE MOUNTED AIL-STD 1691 MASTER EQU PROJECT AREA	JIPMENT LIST
ISSUE; SS; 2-ROLL; S) ARE BASED ON N S	SURFACE MOUNTED	JIPMENT LIST
SSUE; SS; 2-ROLL;	SURFACE MOUNTED	
ISSUE; SS; 2-ROLL; S) ARE BASED ON N S	SURFACE MOUNTED AIL-STD 1691 MASTER EQU	
SSUE; SS; 2-ROLL; S) ARE BASED ON N S	SURFACE MOUNTED AIL-STD 1691 MASTER EQU PROJECT AREA DA C ELAN	
SSUE; SS; 2-ROLL;	SURFACE MOUNTED MIL-STD 1691 MASTER EQU	VV JIPMENT LIST
SSUE; SS; 2-ROLL; S) ARE BASED ON N S RIER 3/8" = 1'-0"	SURFACE MOUNTED AIL-STD 1691 MASTER EQU AIL-STD 1691 MASTER EQU PLAN NORTH PLAN NORTH EDMH F.F.E PROJECT A	VV JIPMENT LIST
SSUE; SS; 2-ROLL; S) ARE BASED ON N S S RIER 3/8" = 1'-0"	SURFACE MOUNTED AIL-STD 1691 MASTER EQU PROJECT AREA DA DA C PLAN NORTH DA KEY P EDMH F.F.E PROJECT A I DOCUMENTS SU	VV JIPMENT LIST
ISSUE; SS; 2-ROLL; S) ARE BASED ON N S S S RIER 3/8" = 1'-0" NSTRUCTION	SURFACE MOUNTED AIL-STD 1691 MASTER EQU AIL-STD 1691 MASTER EQU PLAN NORTH PLAN NORTH EDMH F.F.E PROJECT A	VV JIPMENT LIST
ISSUE; SS; 2-ROLL; S) ARE BASED ON N S S RIER " 2'-8" 5'-4" 3/8" = 1'-0" NSTRUCTION NSTRUCTION Project Number CSI-112	SURFACE MOUNTED AIL-STD 1691 MASTER EQU AIL-STD 1691 MASTER EQU PROJECT AREA D A C PLAN NORTH PLAN NORTH PLAN NORTH CENTRAL	VV JIPMENT LIST
ISSUE; SS; 2-ROLL; S) ARE BASED ON N S S S RIER 3/8" = 1'-0" NSTRUCTION Project Number CSI-112 Building Number 1	SURFACE MOUNTED AIL-STD 1691 MASTER EQU AIL-STD 1691 MASTER EQU PROJECT AREA DA C PLAN NORTH PLAN NORTH PLAN NORTH EDMH F.F.E PROJECT A CENTRAL VETERAN HEALT	VV JIPMENT LIST
ISSUE; SS; 2-ROLL; S) ARE BASED ON N S S RIER 3/8" = 1'-0" NSTRUCTION Project Number CSI-112 Building Number	SURFACE MOUNTED AIL-STD 1691 MASTER EQU AIL-STD 1691 MASTER EQU PROJECT AREA DA C PLAN NORTH PLAN NORTH PLAN NORTH EDMH F.F.E PROJECT A CENTRAL VETERAN HEALT	VV JIPMENT LIST
ISSUE; SS; 2-ROLL; S) ARE BASED ON N S S S RIER 3/8" = 1'-0" NSTRUCTION Project Number CSI-4" Jorawing Number 1 Drawing Number	SURFACE MOUNTED AIL-STD 1691 MASTER EQU AIL-STD 1691 MASTER EQU PROJECT AREA D A C E PLAN NORTH PLAN NORTH CENTRAL VETERAN HEALT SYS 103	VV JIPMENT LIST
SSUE; SS; 2-ROLL; ARE BASED ON N ARE BASED ON N RIER 2'-8" 5'-4" 3/8" = 1'-0" NSTRUCTION Project Number CSI-112 Building Number 1	SURFACE MOUNTED AIL-STD 1691 MASTER EQU AIL-STD 1691 MASTER EQU PLAN NORTH PLAN NORTH PLAN NORTH CENTRAL PLAN NORTH CENTRAL VETERAN HEALT SYS 403	VV JIPMENT LIST

	Drawing Title ENLARGED EQUIPMENT PLANS	Project Title EMERGENCY DEPARTMENT MENTAL HEALTH IMPROVEMENTS Location LITTLE ROCK, ARKANSAS		IENT	Project Number CSI-112 Building Numbe
LD, LLC e, AL 36532 .5778 5716	Approved: Project Director				1 Drawing Numbe
		Date 2015.03.06	Drawn BIVENS	Checked WHITESIDE	QH Dwg. 62
3	2				



TITION LEGEND	GRAPHIC LEGEND
EXISTING UNRATED PARTITION	INDICATES EXISTING BUILDING TO REMAIN
NEW UNRATED PARTITION	
NEW / EXISTING SMOKE BARRIER	VV ITEM - GOVERNMENT FURNISHED / GOVERNMENT INSTALLED
NEW / EXISTING 1 HOUR FIRE / SMOKE BARRIER	
	VC ITEM - GOVERNMENT FURNISHED / CONTRACTOR INSTALLED
	CC ITEM - CONTRACTOR FURNISHED / CONTRACTOR INSTALLED

	ARCHITECT/ENGINEERS:	
REBECCA O. WHITESIDE License Number 8632 0-1-5 77-5 0F ARKANSAS	BESIGN/BUILD	BES DESIGN/BUII 766 Middle St, Fairhop Phone: 251.990 Fax: 251.990.3





3			

EQUIPMENT SCHEDULE	

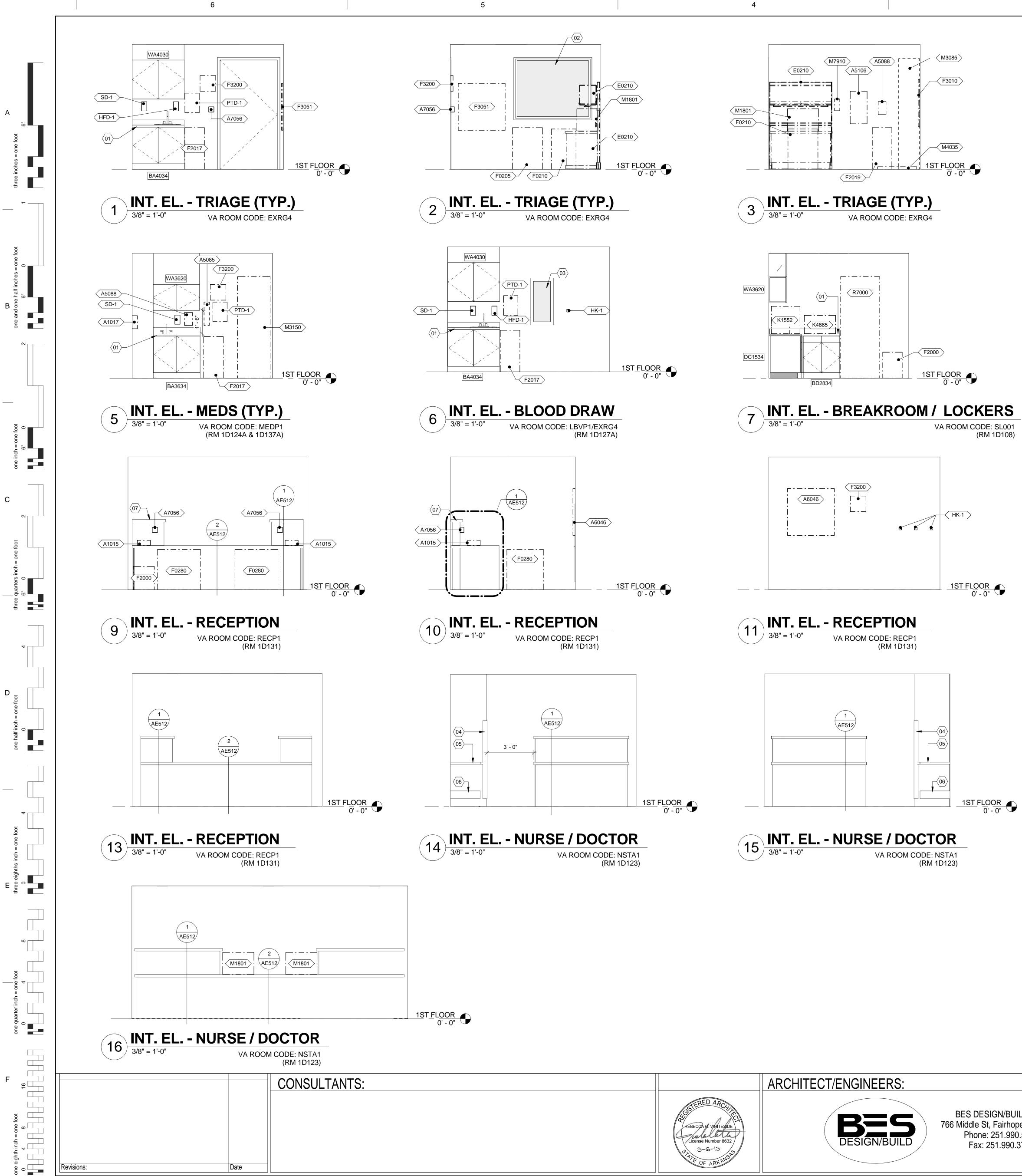
		MARK		DESCRIPTION
		A-ARCHITE	CTURAL	
		A1017 A1106		; WALL MOUNTED; MULTIPLE LINE S OUTLET LOCATION - IN OR WALL
		A1200	PATIENT LIF	
		A5088		IPES DISPENSER
		A5106 A5162		OSAL UNIT; SHARPS W/ GLOVE DISF DOWN; STAINLESS STEEL
		A5180		ICLE; SURFACE MOUNTED; WITH CL
		A5210		BRACKET; WALL MOUNTED; W/ ADJ
		A7045	CALL STATIC	JN
		E-MODULAI E0210	R CASEWORK WORKSURF	
0' - 0"			RE AND FURN	ISHINGS
		F0205	CHAIR; SIDE;	
<u>YP.)</u>		F0210		WITHOUT ARMS
DE: TLTU1		F0340 F2017		F ADJUSTING EPTACLE; 24 GAL
		F2019		TRASH RECEPTACLE
		F2300		ZINE; WALL MOUNTED
		F3051		D; DRY ERASE
		F3200		TERY; 12 DIAMETER
		M3085		STRUMENT
		M4200	OTOSCOPE /	OPHTHALMOSCOPE; WALL MOUNT
		M4655		, MOBILE, CRS, 9 POSITION
GB-42		M7405 M7845		, CEILING MOUNTED HYSIOLOGICAL, BEDSIDE, 4 CHANNE
GB-42 GB-42		M7910		TER, ELECTRONIC; WALL MOUNTED
		M9050	TABLE, EXAN	/INING, PADDED, ADJUSTABLE TOP
		TOIL	ET ACC	CESSORY SCHEDL
$ST_{0'} = 0^{"}$		MARK		DESCRIPTION
			ACCESSORY	
		GB-36		BAR; 1-1/4 DIA.; SS; 2 WALL; W/C AC
		GB-42		BAR; 1-1/4 DIA.; SS; 2 WALL; W/C AC
ROOM CODE: TLTS3 (RM 1D137C)		GBS-36.1 GBS-36.2		BAR, SHOWER BAR, SHOWER
		HFD-1		ARY FOAM DISPENSER; WALL MOUN
		HK-1		; GARMENT; DOUBLE; SS; SURFACE
		MR-1 PTD-1		DR; FLOAT GLASS; WITH SS FRAME NSER; PAPER TOWEL; SS; SURFACE
		SD-1		NSER; SOAP; DISPOSABLE
		SDH-1		DISH; WITH BAR; SS; RECESSED
		TD-1 TPD-1		K, DRAPERY, CEIL/WALL MOUNTED, NSER; TOILET TISSUE; SS; 2-ROLL;
	GRAPHIC LEGEND			GENERAL NOTE
A5180				A GRAPHICLY REPRESEN
	GOVERNMENT INST			ONLY AND MAY NOT DE MODEL TYPE SELECTE
05 017 BB3034	VC ITEM - GOVERNM CONTRACTOR INST		HED /	B REFERENCE SHEET GIO LEGEND' . EQUIPMENT HEIGHTS FROM FLOOR
<u>1</u> ST FLOOR 0' - 0"			HED /	EQUIPMENT AND TOILE C REFERENCE INTERIOR WALL PROTECTION, FL
ACK (TYP.)	LOCATION OF A CUT COUNTER TOP, OR N		ESK,	D REFERENCE SHEET AE SECTIONS AND DETAIL
ROOM CODE: TRET4	A0000 JSN EQUIPMENT IND			E REFERENCE AE600 SEF SCHEDULES AND DETA
	(00) SHEET KEYED NOTE	S		F ALL COUNTER TOPS TO G ALL WALL CABINETS TO H PROVIDE FINISH PANEL
	BA3034 CASEWORK TAG			BACKS OF BASE AND W
	SECOND NUMBER		ED	TILE DESIGN J ALL DRAWERS AND CA
	FIRST NUMBER SE	T INDICATES		NEED TO BE LOCKABLE KEYED NOTES
5106 M3085		CATES CASEV		01 FLOOR MOUNTED BARIAT
• M7910	AE511 FOR CASEW	`		MINIMUM 1,000LBS. CEN MINIMUM OF 2'-0" FROM S
				02 BARIATRIC GRAB BAR ON TO BE 42" AND HAVE IN W SUPPORT 800LBS.
				03 LOW PROFILE HANDICAP
				04 WALL MOUNTED LIGHT FI 05 COUNTERTOP AS SCHED

VA ROOM CODE: EXRG3

<u>1ST FLOOR</u> 0' - 0"

	0 1'-4" 2'-8" SCALE: 3/8" = 1'-0"	5'-4"	CONST	RUCTION
Drawing Title INTERIOR ELEVATIONS			IENT	Project Number CSI-112 Building Number
Approved: Project Director	IMPROVEM	ENTS		Drawing Number
	Date	Drawn	Checked	QH
	2015.03.06	BIVENS	WHITESIDE	Dwg. 64
-	INTERIOR ELEVATIONS	SCALE: 3/8" = 1'-0" Drawing Title INTERIOR ELEVATIONS Approved: Project Director Approved: Project Director Date Date	SCALE: 3/8" = 1'-0" Drawing Title INTERIOR ELEVATIONS Approved: Project Director Approved: Project Director Approved: Project Director Date 2015.03.06 Drawn BiVENS	Drawing Title Project Title Project Title INTERIOR ELEVATIONS Project Title EMERGENCY DEPARTMENT Approved: Project Director Location LITTLE ROCK, ARKANSAS Date 2015.03.06 Drawn Checked WHITESIDE Location Location

DESC	CRIPTION	JSN ACQ/INS ASSIGNMENT
		CC
OUNTED; MUI T LOCATION -		VV CC
T LOCATION -	IN OR WALL	CC CC
PENSER	// GLOVE DISPENSER	VV VV
STAINLESS S	TEEL	CC
	TED; WITH CURTAIN NTED; W/ ADJUST ARM	CC VV
		CC
		VV
RMS IT ARMS		VV VV
ING ; 24 GAL		VV VV
ECEPTACLE		VV
ALL MOUNTED RASE)	VV VV
DIAMETER		VV
	WALL MOUNTED	CC VV
, CRS, 9 POSI		VV
GICAL, BEDSI	DE, 4 CHANNEL	CC VV
CTRONIC; WA	LL MOUNTED	VV
PADDED, ADJU		VV
SORY S	CHEDULE	
DESC	CRIPTION	JSN ACQ/INS ASSIGNMENT
	WALL; W/C ACCESSIBLE	CC
/4 DIA.; SS; 2 \ OWER	WALL; W/C ACCESSIBLE	CC CC
OWER		CC
	R; WALL MOUNTED SS; SURFACE MOUNTED	VV CC
T GLASS; WIT	H SS FRAME	CC
APER TOWEL; OAP: DISPOSA	SS; SURFACE MOUNTEE) VV VV
ITH BAR; SS; F	RECESSED	CC
	L MOUNTED, SINGLE CH ; SS; 2-ROLL; SURFACE N	
REFEREN WALL PRO REFEREN SECTIONS REFEREN SCHEDUL ALL COUN ALL WALL PROVIDE BACKS OF SEE INTEF TILE DESI ALL DRAW NEED TO EYED I FLOOR MOU MINIMUM 1,0 MINIMUM 01 BARIATRIC O TO BE 42" A SUPPORT 80 LOW PROFII WALL MOUN	CE INTERIORS FOR FINIS DIECTION, FLOORS, COU CE SHEET AE511 & AE51 S AND DETAILS CE AE600 SERIES FOR D ES AND DETAILS ITER TOPS TO BE 25" DE CABINETS TO HAVE PLA FINISH PANEL(ING) ON A BASE AND WALL CABIN RIOR SHEET IN601 FOR T GN VERS AND CABINETS PAT BE LOCKABLE NOTES JNTED BARIATRIC TOILE DOOLBS. CENTER OF TOI 5 2'-0" FROM SIDE WALL GRAB BAR ON PLUMBING ND HAVE IN WALL BLOCK	EP UNO. STIC LAMINTE SOFFIT, UNO. LL EXPOSED SIDES AND ETS, UNO. YPICAL RESTROOM WALL TENTS HAVE ACCESS TO TO SUPPORT A LET TO BE PLACED AT WALL AND SIDE WALL KING THAT CAN
		MENTS SUBMISSION ULLY SPRINKLERED
	Project Number CSI-112 Building Number 1	CENTRAL ARKANSAS VETERANS AFFAIRS HEALTHCARE
	Project Number CSI-112	VETERANS AFFAIRS
CONST ENT	Project Number CSI-112 Building Number 1	VETERANS AFFAIRS HEALTHCARE




Date

Revisions:

D





4

	2		
	EC	UIPMENT	
A5106 (M3085) (F3010) (F3010) (F3010) (F3010) (F0210) (F2017) (M4035) (M3085) (F0210) (F0210) (F0210) (F0210) (F0210) (F3017) (F307	$ \begin{array}{c} 1 \\ 0 \\ 0 \\ 0 \\ 0 \\ 0 \\ 0 \\ 0 \\ 0 \\ 0 \\ 0$	CHITECTURAL 015 TELEPHONE; 085 DISPENSER; 088 SANITARY W 106 WASTE DISP 046 ARTWORK, D 056 PANIC BUTTO DULAR CASEWORK	CE
4 INT. EL TRIAGE (TYP.) 3/8" = 1'-0" VA ROOM CODE: EXRG4	F02 F02 F02 F20 F20 F20 F20 F30 F30	210 CHAIR; SIDE; 280 CHAIR; SWIV 200 BASKET; WAS 217 WASTE RECE 219 BIOHAZARD 210 BOARD; BULI	WITH ARMS WITHOUT ARMS EL; LOW BACK STEPAPER; ROUND; METAL EPTACLE; 24 GAL TRASH RECEPTACLE LETIN 36 WIDE D; DRY ERASE
SD-1 (WA3620 (WA3620 (K1552) (K1552) (K4665) (K4665) (K4665) (BA3634) (DC1534 BD1834) (DC1534 BD1834) (DC1534 BD1834)	K15 K46 K82 M-MIS M18 M30 M31 M40 M79	200CLOCK; BATTCHEN EQUIPMENT552BREWER, CC565OVEN, MICRO250TOASTER, PO501COMPUTER;301COMPUTER;355CABINET; INS355SCALE, SIT/S	FFEE, AUTO, ELECT, 3 BURNER, WAVE, CONSUMER DP-UP, 4 SLICE, ELECTRIC MICROPROCESSING; W/FLAT PA STRUMENT N SYSTEM; MEDICATION; AUTON
$\left(\begin{array}{c} \mathbf{B} \end{array} \right)$			COR; 14 CUBIC FEET
Image: space	HFI HK PTI SD	DILET ACCESSORY D-1 HAND SANIT (-1 A5145 HOOK) D-1 A5080 DISPE	ARY FOAM DISPENSER; WALL MC GARMENT; DOUBLE; SS; SURFA NSER; PAPER TOWEL; SS; SURFA NSER; SOAP; DISPOSABLE GENERAL NOT A GRAPHICLY REPRESE ONLY AND MAY NOT D MODEL TYPE SELECT B REFERENCE SHEET G LEGEND'. EQUIPMEN HEIGHTS FROM FLOO EQUIPMENT AND TOIL C REFERENCE INTERION WALL PROTECTION, F D REFERENCE SHEET A SECTIONS AND DETAI E REFERENCE SHEET A SECTIONS AND DETAI E REFERENCE AE600 SE SCHEDULES AND DET F ALL COUNTER TOPS T G ALL WALL CABINETS T H PROVIDE FINISH PANE BACKS OF BASE AND I SEE INTERIOR SHEET TILE DESIGN J ALL DRAWERS AND CA
GRAPH	C LEGEND		KEYED NOTE
	VV ITEM - GOVERNMENT FU GOVERNMENT INSTALLED VC ITEM - GOVERNMENT FU CONTRACTOR INSTALLED CC ITEM - CONTRACTOR FU CONTRACTOR INSTALLED LOCATION OF A CUT THRO COUNTER TOP, OR WALL JSN EQUIPMENT INDICATO SHEET KEYED NOTES CASEWORK TAG — SECOND NUMBER SET INI UNIT HEIGHT IN INCHES — FIRST NUMBER SET INDIC	URNISHED / JRNISHED / UGH DESK, R	 01 COUNTERTOP AS SCH 02 ONE WAY TEMPERED 0 03 SPECIMEN PASS THRO 04 CORNER GUARD. SEE TYPE & FINISH. FOR M 05 HANDRAIL. SEE INTER FINISH. FOR MOUNTIN 06 BUMPER GUARD. SEE TYPE & FINISH. FOR M 07 NURSE OR RECEPTION

CONSTRUCTIO

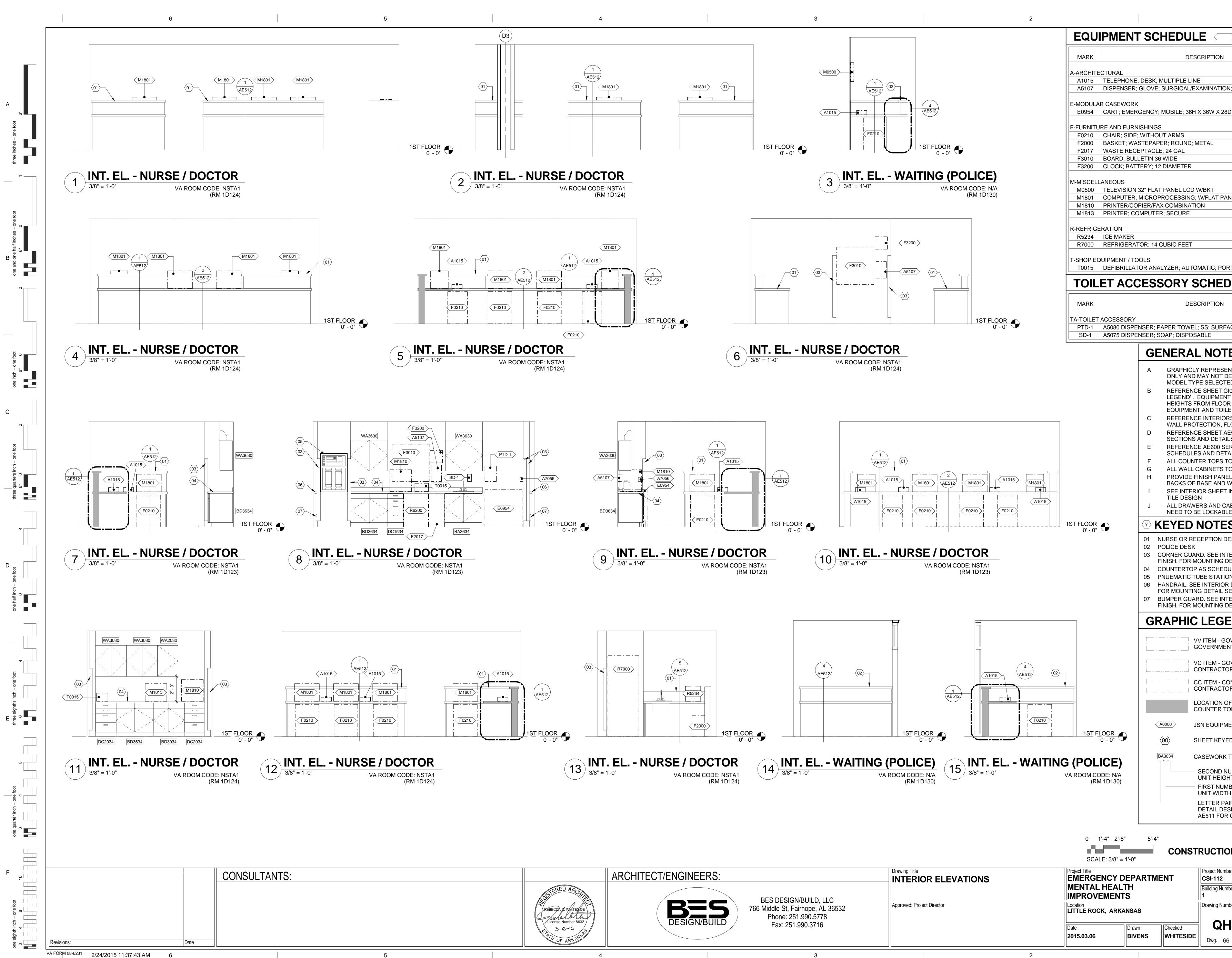
-D, LLC	Drawing Title INTERIOR ELEVATIONS	Project Title EMERGENCY DEPARTMENT MENTAL HEALTH IMPROVEMENTS		MENT	Project Number CSI-112 Building Numbe
e, ÁL 36532 5778	Approved: Project Director	Location LITTLE ROCK,	ARKANSAS		Drawing Numbe
716		Date 2015.03.06	Drawn BIVENS	Checked WHITESIDE	QH Dwg. 65
3		2			

FIRST NUMBER SET INDICATES
 UNIT WIDTH IN INCHES

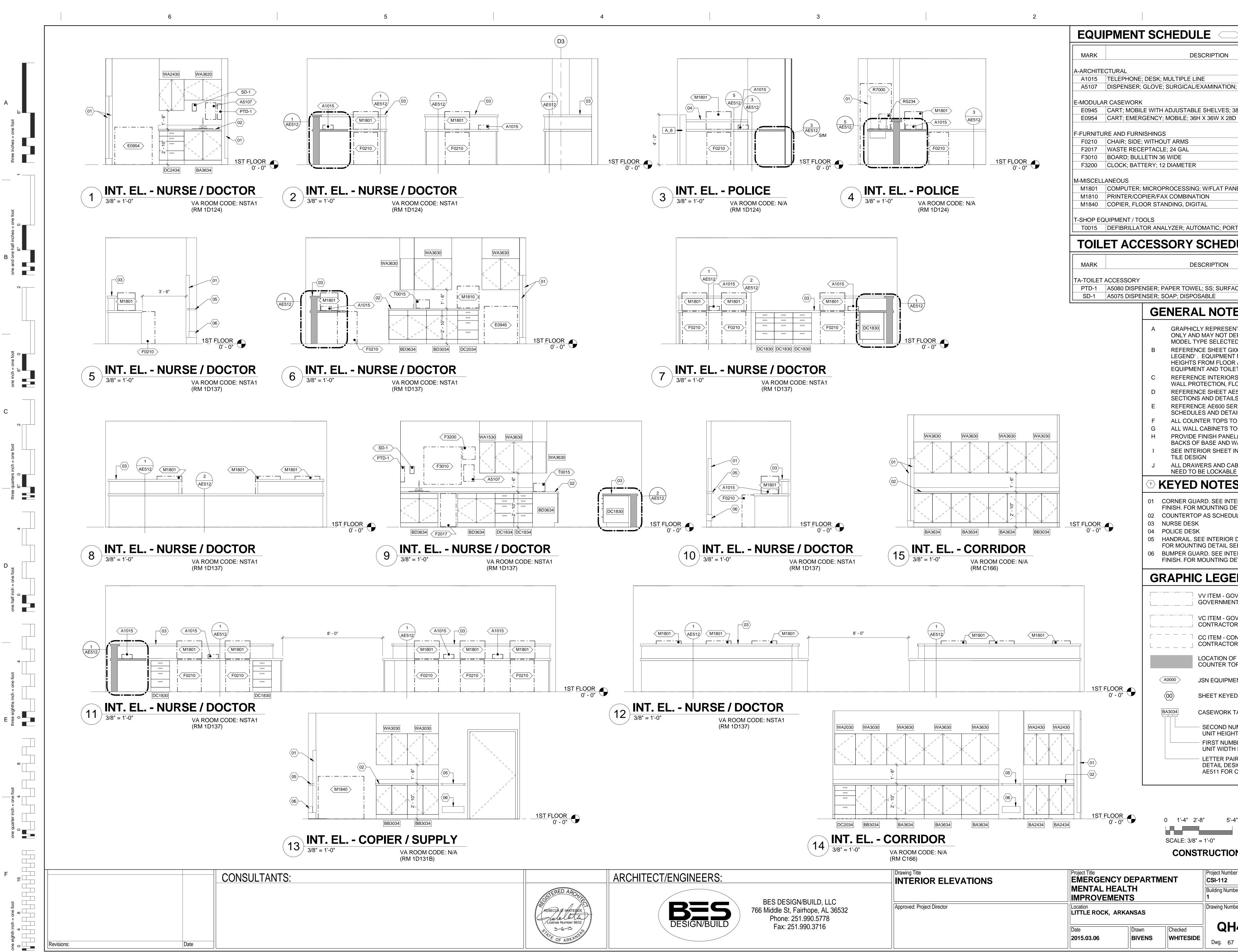
- LETTER PAIR INDICATES CASEWORK DETAIL DESIGNATION (SEE SHEET

AE511 FOR CASEWORK DETAIL TYPES)

	JSN ACQ/INS	
	ASSIGNMENT	
	VV	
ITED	CC VV	
ISPENSER	VV	
		A
	VV	
	VV VV	
	VV	
	VV VV	
	VV VV	
	VV VV	
FRONT/BACK	VV VV	
	VV	E
	CC	
ATIC	VV VV	
Ð	VV	
	VV	
ULE		1
	JSN ACQ/INS	
	ASSIGNMENT	
	VV	
CE MOUNTED	CC VV	
	VV	
ES		1
EPECT THE EXACT VA OR (D.	CONTRACTOR	C
EPECT THE EXACT VA OR (ED. 002 FOR THE 'EQUIPMENT MOUNTING LEGEND INDIC AND OFFSETS FROM WAL ET ACCESSORIES TO BE IN S FOR FINISH SCHEDULE F OORS, COUNTERTOPS AN E511 & AE512 FOR TYPICAL	CONTRACTOR MOUNTING CATES LS OF STALLED UNO. FOR WALLS, D CASEWORK.	
EPECT THE EXACT VA OR C D. 002 FOR THE 'EQUIPMENT MOUNTING LEGEND INDIC AND OFFSETS FROM WAL ET ACCESSORIES TO BE IN S FOR FINISH SCHEDULE F OORS, COUNTERTOPS AN 511 & AE512 FOR TYPICAL S RIES FOR DOOR AND WINE	CONTRACTOR MOUNTING CATES LS OF STALLED UNO. FOR WALLS, D CASEWORK. CABINET	
EPECT THE EXACT VA OR C ED. 002 FOR THE 'EQUIPMENT MOUNTING LEGEND INDIC AND OFFSETS FROM WAL ET ACCESSORIES TO BE IN S FOR FINISH SCHEDULE F OORS, COUNTERTOPS AN E511 & AE512 FOR TYPICAL S RIES FOR DOOR AND WINE ALS O BE 25" DEEP UNO. O HAVE PLASTIC LAMINTE 5	CONTRACTOR MOUNTING CATES LS OF STALLED UNO. FOR WALLS, D CASEWORK. CABINET OOW	
EPECT THE EXACT VA OR C ED. 002 FOR THE 'EQUIPMENT MOUNTING LEGEND INDIC AND OFFSETS FROM WAL ET ACCESSORIES TO BE IN S FOR FINISH SCHEDULE F OORS, COUNTERTOPS AN E511 & AE512 FOR TYPICAL S RIES FOR DOOR AND WINE ALS O BE 25" DEEP UNO. O HAVE PLASTIC LAMINTE L(ING) ON ALL EXPOSED SI VALL CABINETS, UNO.	CONTRACTOR MOUNTING CATES LS OF STALLED UNO. FOR WALLS, D CASEWORK. CABINET OOW SOFFIT, UNO. DES AND	
EPECT THE EXACT VA OR C D. 002 FOR THE 'EQUIPMENT MOUNTING LEGEND INDIC AND OFFSETS FROM WAL T ACCESSORIES TO BE IN S FOR FINISH SCHEDULE F OORS, COUNTERTOPS AN 511 & AE512 FOR TYPICAL S RIES FOR DOOR AND WINE ALS O BE 25" DEEP UNO. O HAVE PLASTIC LAMINTE L(ING) ON ALL EXPOSED SI VALL CABINETS, UNO.	CONTRACTOR MOUNTING CATES LS OF STALLED UNO. FOR WALLS, D CASEWORK. CABINET OOW SOFFIT, UNO. DES AND OOM WALL	
EPECT THE EXACT VA OR C D. 002 FOR THE 'EQUIPMENT MOUNTING LEGEND INDIC AND OFFSETS FROM WAL ET ACCESSORIES TO BE IN S FOR FINISH SCHEDULE F OORS, COUNTERTOPS AN E511 & AE512 FOR TYPICAL S RIES FOR DOOR AND WINE AILS O BE 25" DEEP UNO. O HAVE PLASTIC LAMINTE L(ING) ON ALL EXPOSED SI VALL CABINETS, UNO. IN601 FOR TYPICAL RESTR	CONTRACTOR MOUNTING CATES LS OF STALLED UNO. FOR WALLS, D CASEWORK. CABINET OOW SOFFIT, UNO. DES AND OOM WALL	
EPECT THE EXACT VA OR C D. 002 FOR THE 'EQUIPMENT MOUNTING LEGEND INDIC AND OFFSETS FROM WAL ET ACCESSORIES TO BE IN S FOR FINISH SCHEDULE F OORS, COUNTERTOPS AN E511 & AE512 FOR TYPICAL S RIES FOR DOOR AND WINE AILS O BE 25" DEEP UNO. O HAVE PLASTIC LAMINTE L(ING) ON ALL EXPOSED SI VALL CABINETS, UNO. IN601 FOR TYPICAL RESTRE BINETS PATIENTS HAVE AGE	CONTRACTOR MOUNTING CATES LS OF STALLED UNO. FOR WALLS, D CASEWORK. CABINET OOW SOFFIT, UNO. DES AND OOM WALL	
NTED EQUIPMENT IS FOR R EPECT THE EXACT VA OR O D. 002 FOR THE 'EQUIPMENT MOUNTING LEGEND INDIO AND OFFSETS FROM WAL ET ACCESSORIES TO BE IN S FOR FINISH SCHEDULE F OORS, COUNTERTOPS AN E511 & AE512 FOR TYPICAL S RIES FOR DOOR AND WINE ALLS O BE 25" DEEP UNO. O HAVE PLASTIC LAMINTE L(ING) ON ALL EXPOSED SI VALL CABINETS, UNO. IN601 FOR TYPICAL RESTR BINETS PATIENTS HAVE AGE S EDULED. SEE INTERIOR DR	CONTRACTOR MOUNTING CATES LS OF STALLED UNO. FOR WALLS, D CASEWORK. CABINET DOW SOFFIT, UNO. DES AND OOM WALL CCESS TO	
EPECT THE EXACT VA OR O ED. 002 FOR THE 'EQUIPMENT MOUNTING LEGEND INDIO AND OFFSETS FROM WAL T ACCESSORIES TO BE IN S FOR FINISH SCHEDULE F OORS, COUNTERTOPS AN 511 & AE512 FOR TYPICAL S RIES FOR DOOR AND WINE ALS O BE 25" DEEP UNO. O HAVE PLASTIC LAMINTE L(ING) ON ALL EXPOSED SI VALL CABINETS, UNO. IN601 FOR TYPICAL RESTR BINETS PATIENTS HAVE AGE S EDULED. SEE INTERIOR DR SLASS WINDOW IN TRIAGE UGH WINDOW	CONTRACTOR MOUNTING CATES LS OF STALLED UNO. FOR WALLS, D CASEWORK. CABINET OOW SOFFIT, UNO. DES AND OOM WALL CCESS TO AWINGS ROOMS	
EPECT THE EXACT VA OR O D. 002 FOR THE 'EQUIPMENT MOUNTING LEGEND INDIO AND OFFSETS FROM WAL T ACCESSORIES TO BE IN S FOR FINISH SCHEDULE F OORS, COUNTERTOPS AN 511 & AE512 FOR TYPICAL S RIES FOR DOOR AND WINE ALS O BE 25" DEEP UNO. O HAVE PLASTIC LAMINTE L(ING) ON ALL EXPOSED SI VALL CABINETS, UNO. IN601 FOR TYPICAL RESTR BINETS PATIENTS HAVE AGE S EDULED. SEE INTERIOR DR GLASS WINDOW IN TRIAGE	CONTRACTOR MOUNTING CATES LS OF STALLED UNO. FOR WALLS, D CASEWORK. CABINET DOW SOFFIT, UNO. DES AND OOM WALL CCESS TO AWINGS ROOMS	
EPECT THE EXACT VA OR O ED. 002 FOR THE 'EQUIPMENT MOUNTING LEGEND INDIO AND OFFSETS FROM WAL ET ACCESSORIES TO BE IN S FOR FINISH SCHEDULE F OORS, COUNTERTOPS AN E511 & AE512 FOR TYPICAL S RIES FOR DOOR AND WINE ALS D BE 25" DEEP UNO. D HAVE PLASTIC LAMINTE L(ING) ON ALL EXPOSED SI VALL CABINETS, UNO. N601 FOR TYPICAL RESTR BINETS PATIENTS HAVE AGE S EDULED. SEE INTERIOR DR GLASS WINDOW IN TRIAGE UGH WINDOW NTERIOR DRAWINGS FOR ID OUNTING DETAIL SEE 2/AE5 OR DRAWINGS FOR MODEL	CONTRACTOR MOUNTING CATES LS OF STALLED UNO. FOR WALLS, D CASEWORK. CABINET OOW SOFFIT, UNO. DES AND OOM WALL CCESS TO AWINGS ROOMS	
EPECT THE EXACT VA OR (D. 002 FOR THE 'EQUIPMENT MOUNTING LEGEND INDIC AND OFFSETS FROM WAL T ACCESSORIES TO BE IN S FOR FINISH SCHEDULE F OORS, COUNTERTOPS AN 511 & AE512 FOR TYPICAL S RIES FOR DOOR AND WINE ALS D BE 25" DEEP UNO. D HAVE PLASTIC LAMINTE L(ING) ON ALL EXPOSED SI VALL CABINETS, UNO. N601 FOR TYPICAL RESTR BINETS PATIENTS HAVE AG E S EDULED. SEE INTERIOR DR GLASS WINDOW IN TRIAGE UGH WINDOW NTERIOR DRAWINGS FOR I DUNTING DETAIL SEE 2/AE5 OR DRAWINGS FOR MODEL G DETAIL SEE 3/AE515 NTERIOR DRAWINGS FOR I	CONTRACTOR MOUNTING CATES LS OF STALLED UNO. FOR WALLS, D CASEWORK. CABINET DOW SOFFIT, UNO. DES AND OOM WALL CCESS TO AWINGS ROOMS MODEL 515 TYPE & MODEL	
EPECT THE EXACT VA OR O D. 002 FOR THE 'EQUIPMENT MOUNTING LEGEND INDIC AND OFFSETS FROM WAL TACCESSORIES TO BE IN S FOR FINISH SCHEDULE F OORS, COUNTERTOPS AN 511 & AE512 FOR TYPICAL S RIES FOR DOOR AND WINE ALS D BE 25" DEEP UNO. D HAVE PLASTIC LAMINTE L(ING) ON ALL EXPOSED SI VALL CABINETS, UNO. N601 FOR TYPICAL RESTR BINETS PATIENTS HAVE AG D DULED. SEE INTERIOR DR DULED. SEE INTERIOR DR DULED. SEE INTERIOR DR DULED. SEE INTERIOR DR DUNTING DETAIL SEE 2/AE5 DR DRAWINGS FOR MODEL D DETAIL SEE 3/AE515 NTERIOR DRAWINGS FOR ID DUNTING DETAIL SEE 6/AE5	CONTRACTOR MOUNTING CATES LS OF STALLED UNO. FOR WALLS, D CASEWORK. CABINET DOW SOFFIT, UNO. DES AND OOM WALL CCESS TO AWINGS ROOMS MODEL 515 TYPE & MODEL	
EPECT THE EXACT VA OR O D. 002 FOR THE 'EQUIPMENT MOUNTING LEGEND INDIC AND OFFSETS FROM WAL TACCESSORIES TO BE IN S FOR FINISH SCHEDULE F OORS, COUNTERTOPS AN 511 & AE512 FOR TYPICAL S RIES FOR DOOR AND WINE ALS D BE 25" DEEP UNO. D HAVE PLASTIC LAMINTE L(ING) ON ALL EXPOSED SI VALL CABINETS, UNO. N601 FOR TYPICAL RESTR BINETS PATIENTS HAVE AG D DULED. SEE INTERIOR DR DULED. SEE INTERIOR DR DULED. SEE INTERIOR DR DULED. SEE INTERIOR DR DUNTING DETAIL SEE 2/AE5 DR DRAWINGS FOR MODEL D DETAIL SEE 3/AE515 NTERIOR DRAWINGS FOR ID DUNTING DETAIL SEE 6/AE5	CONTRACTOR MOUNTING CATES LS OF STALLED UNO. FOR WALLS, D CASEWORK. CABINET DOW SOFFIT, UNO. DES AND OOM WALL CCESS TO AWINGS ROOMS MODEL 515 TYPE & MODEL	
EPECT THE EXACT VA OR O D. 002 FOR THE 'EQUIPMENT MOUNTING LEGEND INDIC AND OFFSETS FROM WAL TACCESSORIES TO BE IN S FOR FINISH SCHEDULE F OORS, COUNTERTOPS AN 511 & AE512 FOR TYPICAL S RIES FOR DOOR AND WINE ALS D BE 25" DEEP UNO. D HAVE PLASTIC LAMINTE L(ING) ON ALL EXPOSED SI VALL CABINETS, UNO. N601 FOR TYPICAL RESTR BINETS PATIENTS HAVE AG D DULED. SEE INTERIOR DR DULED. SEE INTERIOR DR DULED. SEE INTERIOR DR DULED. SEE INTERIOR DR DUNTING DETAIL SEE 2/AE5 DR DRAWINGS FOR MODEL D DETAIL SEE 3/AE515 NTERIOR DRAWINGS FOR ID DUNTING DETAIL SEE 6/AE5	CONTRACTOR MOUNTING CATES LS OF STALLED UNO. FOR WALLS, D CASEWORK. CABINET DOW SOFFIT, UNO. DES AND OOM WALL CCESS TO AWINGS ROOMS MODEL 515 TYPE & MODEL	
EPECT THE EXACT VA OR O D. 002 FOR THE 'EQUIPMENT MOUNTING LEGEND INDIC AND OFFSETS FROM WAL TACCESSORIES TO BE IN S FOR FINISH SCHEDULE F OORS, COUNTERTOPS AN 511 & AE512 FOR TYPICAL S RIES FOR DOOR AND WINE ALS D BE 25" DEEP UNO. D HAVE PLASTIC LAMINTE L(ING) ON ALL EXPOSED SI VALL CABINETS, UNO. N601 FOR TYPICAL RESTR BINETS PATIENTS HAVE AG D DULED. SEE INTERIOR DR DULED. SEE INTERIOR DR DULED. SEE INTERIOR DR DULED. SEE INTERIOR DR DUNTING DETAIL SEE 2/AE5 DR DRAWINGS FOR MODEL D DETAIL SEE 3/AE515 NTERIOR DRAWINGS FOR ID DUNTING DETAIL SEE 6/AE5	CONTRACTOR MOUNTING CATES LS OF STALLED UNO. FOR WALLS, D CASEWORK. CABINET DOW SOFFIT, UNO. DES AND OOM WALL CCESS TO AWINGS ROOMS MODEL 515 TYPE & MODEL	
EPECT THE EXACT VA OR O D. 002 FOR THE 'EQUIPMENT MOUNTING LEGEND INDIC AND OFFSETS FROM WAL TACCESSORIES TO BE IN S FOR FINISH SCHEDULE F OORS, COUNTERTOPS AN 511 & AE512 FOR TYPICAL S RIES FOR DOOR AND WINE ALS D BE 25" DEEP UNO. D HAVE PLASTIC LAMINTE L(ING) ON ALL EXPOSED SI VALL CABINETS, UNO. N601 FOR TYPICAL RESTR BINETS PATIENTS HAVE AG D DULED. SEE INTERIOR DR DULED. SEE INTERIOR DR DULED. SEE INTERIOR DR DULED. SEE INTERIOR DR DUNTING DETAIL SEE 2/AE5 DR DRAWINGS FOR MODEL D DETAIL SEE 3/AE515 NTERIOR DRAWINGS FOR ID DUNTING DETAIL SEE 6/AE5	CONTRACTOR MOUNTING CATES LS OF STALLED UNO. FOR WALLS, D CASEWORK. CABINET DOW SOFFIT, UNO. DES AND OOM WALL CCESS TO AWINGS ROOMS MODEL 515 TYPE & MODEL	
EPECT THE EXACT VA OR O D. 002 FOR THE 'EQUIPMENT MOUNTING LEGEND INDIO AND OFFSETS FROM WAL TACCESSORIES TO BE IN S FOR FINISH SCHEDULE F OORS, COUNTERTOPS AN 511 & AE512 FOR TYPICAL S RIES FOR DOOR AND WINE ALS D BE 25" DEEP UNO. D HAVE PLASTIC LAMINTE L(ING) ON ALL EXPOSED SI VALL CABINETS, UNO. N601 FOR TYPICAL RESTR BINETS PATIENTS HAVE AG D DULED. SEE INTERIOR DR DULED. SEE INTERIOR DR DULED. SEE INTERIOR DR DULED. SEE INTERIOR DR DULED. SEE INTERIOR DR DUNTING DETAIL SEE 2/AE5 DR DRAWINGS FOR MODEL D DETAIL SEE 3/AE515 NTERIOR DRAWINGS FOR I DUNTING DETAIL SEE 6/AE5	CONTRACTOR MOUNTING CATES LS OF STALLED UNO. FOR WALLS, D CASEWORK. CABINET DOW SOFFIT, UNO. DES AND OOM WALL CCESS TO AWINGS ROOMS MODEL 515 TYPE & MODEL	
EPECT THE EXACT VA OR O D. 002 FOR THE 'EQUIPMENT MOUNTING LEGEND INDIO AND OFFSETS FROM WAL TACCESSORIES TO BE IN S FOR FINISH SCHEDULE F OORS, COUNTERTOPS AN 511 & AE512 FOR TYPICAL S RIES FOR DOOR AND WINE ALS D BE 25" DEEP UNO. D HAVE PLASTIC LAMINTE L(ING) ON ALL EXPOSED SI VALL CABINETS, UNO. N601 FOR TYPICAL RESTR BINETS PATIENTS HAVE AG E S EDULED. SEE INTERIOR DR GLASS WINDOW IN TRIAGE UGH WINDOW NTERIOR DRAWINGS FOR I DUNTING DETAIL SEE 2/AE5 DR DRAWINGS FOR MODEL G DETAIL SEE 3/AE515 NTERIOR DRAWINGS FOR I DUNTING DETAIL SEE 6/AE5	CONTRACTOR MOUNTING CATES LS OF STALLED UNO. FOR WALLS, D CASEWORK. CABINET DOW SOFFIT, UNO. DES AND OOM WALL CCESS TO AWINGS ROOMS MODEL 515 TYPE & MODEL	
EPECT THE EXACT VA OR O D. 002 FOR THE 'EQUIPMENT MOUNTING LEGEND INDIO AND OFFSETS FROM WAL T ACCESSORIES TO BE IN S FOR FINISH SCHEDULE F OORS, COUNTERTOPS AN 511 & AE512 FOR TYPICAL S RIES FOR DOOR AND WINE ALS D BE 25" DEEP UNO. D HAVE PLASTIC LAMINTE L(ING) ON ALL EXPOSED SI VALL CABINETS, UNO. N601 FOR TYPICAL RESTR BINETS PATIENTS HAVE AGE S EDULED. SEE INTERIOR DR GLASS WINDOW IN TRIAGE UGH WINDOW NTERIOR DRAWINGS FOR I	CONTRACTOR MOUNTING CATES LS OF STALLED UNO. FOR WALLS, D CASEWORK. CABINET DOW SOFFIT, UNO. DES AND OOM WALL CCESS TO AWINGS ROOMS MODEL 515 TYPE & MODEL	
EPECT THE EXACT VA OR O D. 002 FOR THE 'EQUIPMENT MOUNTING LEGEND INDIO AND OFFSETS FROM WAL TACCESSORIES TO BE IN S FOR FINISH SCHEDULE F OORS, COUNTERTOPS AN 511 & AE512 FOR TYPICAL S RIES FOR DOOR AND WINE ALS D BE 25" DEEP UNO. D HAVE PLASTIC LAMINTE L(ING) ON ALL EXPOSED SI VALL CABINETS, UNO. N601 FOR TYPICAL RESTR BINETS PATIENTS HAVE AG E S EDULED. SEE INTERIOR DR GLASS WINDOW IN TRIAGE UGH WINDOW NTERIOR DRAWINGS FOR I DUNTING DETAIL SEE 2/AE5 DR DRAWINGS FOR MODEL G DETAIL SEE 3/AE515 NTERIOR DRAWINGS FOR I DUNTING DETAIL SEE 6/AE5	CONTRACTOR MOUNTING ATES LS OF STALLED UNO. FOR WALLS, D CASEWORK. CABINET DOW SOFFIT, UNO. DES AND OOM WALL CCESS TO AWINGS ROOMS MODEL 515 TYPE & MODEL 515	
EPECT THE EXACT VA OR O D. 002 FOR THE 'EQUIPMENT MOUNTING LEGEND INDIO AND OFFSETS FROM WAL T ACCESSORIES TO BE IN S FOR FINISH SCHEDULE F OORS, COUNTERTOPS AN 511 & AE512 FOR TYPICAL S RIES FOR DOOR AND WINE ALS D BE 25" DEEP UNO. D HAVE PLASTIC LAMINTE L(ING) ON ALL EXPOSED SI VALL CABINETS, UNO. N601 FOR TYPICAL RESTR BINETS PATIENTS HAVE AG E S EDULED. SEE INTERIOR DR GLASS WINDOW IN TRIAGE UGH WINDOW NTERIOR DRAWINGS FOR ID DUNTING DETAIL SEE 2/AES OR DRAWINGS FOR MODEL DETAIL SEE 3/AE515 NTERIOR DRAWINGS FOR ID DUNTING DETAIL SEE 6/AES DESK	2'-8" 5'-4"	
EPECT THE EXACT VA OR O D 002 FOR THE 'EQUIPMENT MOUNTING LEGEND INDIC AND OFFSETS FROM WAL T ACCESSORIES TO BE IN S FOR FINISH SCHEDULE F OORS, COUNTERTOPS AN 511 & AE512 FOR TYPICAL S RIES FOR DOOR AND WINE ALS D BE 25" DEEP UNO. D HAVE PLASTIC LAMINTE - L(ING) ON ALL EXPOSED SI VALL CABINETS, UNO. N601 FOR TYPICAL RESTR BINETS PATIENTS HAVE AC B EDULED. SEE INTERIOR DR BLASS WINDOW IN TRIAGE UGH WINDOW NTERIOR DRAWINGS FOR MODEL D DETAIL SEE 3/AE515 NTERIOR DRAWINGS FOR MODEL D DETAIL SEE 6/AE5 DESK 0 1'-4" CALE: 3 N DOCUMENTS S	CONTRACTOR MOUNTING CATES LS OF STALLED UNO. FOR WALLS, D CASEWORK. CABINET DOW SOFFIT, UNO. DES AND OOM WALL CCESS TO AWINGS ROOMS MODEL 15 TYPE & MODEL 15 2'-8" 5'-4" /8" = 1'-0" UBMISSION	
EPECT THE EXACT VA OR O DO2 FOR THE 'EQUIPMENT MOUNTING LEGEND INDIC AND OFFSETS FROM WAL TACCESSORIES TO BE IN S FOR FINISH SCHEDULE F CORS, COUNTERTOPS AN 511 & AE512 FOR TYPICAL S RIES FOR DOOR AND WINE ALS D BE 25" DEEP UNO. D HAVE PLASTIC LAMINTE L(ING) ON ALL EXPOSED SI VALL CABINETS, UNO. N601 FOR TYPICAL RESTR BINETS PATIENTS HAVE AC B DULED. SEE INTERIOR DR CASS WINDOW IN TRIAGE UGH WINDOW NTERIOR DRAWINGS FOR IN DUNTING DETAIL SEE 2/AE5 OR DRAWINGS FOR MODEL D DETAIL SEE 3/AE515 NTERIOR DRAWINGS FOR IN DUNTING DETAIL SEE 6/AE5 DESK 0 1'-4" CALE: 3 NDOCUMENTS S	CONTRACTOR MOUNTING CATES LS OF STALLED UNO. FOR WALLS, D CASEWORK. CABINET DOW SOFFIT, UNO. DES AND OOM WALL CCESS TO AWINGS ROOMS MODEL 515 TYPE & MODEL 515	
EPECT THE EXACT VA OR O DO2 FOR THE 'EQUIPMENT MOUNTING LEGEND INDIC AND OFFSETS FROM WAL T ACCESSORIES TO BE IN S FOR FINISH SCHEDULE F OORS, COUNTERTOPS AN 511 & AE512 FOR TYPICAL S RIES FOR DOOR AND WINE ALLS D BE 25" DEEP UNO. D HAVE PLASTIC LAMINTE L(ING) ON ALL EXPOSED SI VALL CABINETS, UNO. N601 FOR TYPICAL RESTR BINETS PATIENTS HAVE AC B EDULED. SEE INTERIOR DR CASS WINDOW IN TRIAGE UGH WINDOW NTERIOR DRAWINGS FOR IN DUNTING DETAIL SEE 2/AES OR DRAWINGS FOR MODEL D DETAIL SEE 3/AE515 NTERIOR DRAWINGS FOR IN DUNTING DETAIL SEE 6/AES DESK 0 1'-4" CENTRAL CENTRAL	CONTRACTOR MOUNTING CATES LS OF STALLED UNO. FOR WALLS, D CASEWORK. CABINET OOW SOFFIT, UNO. DES AND OOM WALL CCESS TO AWINGS ROOMS MODEL 15 TYPE & WODEL 15 CODEL 15 CODEL 15 CODEL	
EPECT THE EXACT VA OR O DO2 FOR THE 'EQUIPMENT MOUNTING LEGEND INDIC AND OFFSETS FROM WAL T ACCESSORIES TO BE IN S FOR FINISH SCHEDULE F OORS, COUNTERTOPS AN 511 & AE512 FOR TYPICAL S RIES FOR DOOR AND WINE ALLS D BE 25" DEEP UNO. D HAVE PLASTIC LAMINTE F L(ING) ON ALL EXPOSED SI VALL CABINETS, UNO. 1601 FOR TYPICAL RESTR BINETS PATIENTS HAVE AC B EDULED. SEE INTERIOR DR CLASS WINDOW IN TRIAGE UGH WINDOW NTERIOR DRAWINGS FOR I DUNTING DETAIL SEE 2/AE5 D DRAWINGS FOR MODEL D DETAIL SEE 3/AE515 NTERIOR DRAWINGS FOR I DUNTING DETAIL SEE 6/AE5 DESK 0 1'-4" CALE: 3 CONTACTIONED CONTING DETAIL SEE 6/AE5 DESK 0 1'-4" CENTRAL O 1'-4" CENTRAL O 1'-4" CENTRAL O 1'-4" O 1'-4"	CONTRACTOR MOUNTING CATES LS OF STALLED UNO. FOR WALLS, D CASEWORK. CABINET DOW SOFFIT, UNO. DES AND OOM WALL CCESS TO AWINGS ROOMS MODEL 15 TYPE & MODEL 15 TYPE & MODEL 15 TYPE & MODEL 15 TYPE & MODEL 15	
EPECT THE EXACT VA OR O DO2 FOR THE 'EQUIPMENT MOUNTING LEGEND INDIC AND OFFSETS FROM WAL TACCESSORIES TO BE IN S FOR FINISH SCHEDULE F OORS, COUNTERTOPS AN 511 & AE512 FOR TYPICAL S RIES FOR DOOR AND WINE ALLS D BE 25" DEEP UNO. D HAVE PLASTIC LAMINTE F L(ING) ON ALL EXPOSED SI VALL CABINETS, UNO. N601 FOR TYPICAL RESTR BINETS PATIENTS HAVE AC BINETS PATIENTS HAVE AC BINETS PATIENTS HAVE AC DULED. SEE INTERIOR DR BLASS WINDOW IN TRIAGE UGH WINDOW NTERIOR DRAWINGS FOR IN DUNTING DETAIL SEE 2/AES OR DRAWINGS FOR MODEL D DETAIL SEE 3/AE515 NTERIOR DRAWINGS FOR IN DUNTING DETAIL SEE 6/AES DESK 0 1'-4" SCALE: 3 N DOCUMENTS S FULLY SPI CENTRAL DESK	CONTRACTOR MOUNTING ATES LS OF STALLED UNO. OR WALLS, D CASEWORK. CABINET OW SOFFIT, UNO. DES AND OOM WALL CCESS TO AWINGS ROOMS MODEL 15 TYPE & MODEL 15 TYPE & MODEL 15 TYPE & MODEL 15 TYPE & MODEL 15 TYPE & MODEL 15	
PECT THE EXACT VA OR O DO2 FOR THE 'EQUIPMENT MOUNTING LEGEND INDIC AND OFFSETS FROM WAL TACCESSORIES TO BE IN S FOR FINISH SCHEDULE F OORS, COUNTERTOPS AN ESTIL & AE512 FOR TYPICAL S RIES FOR DOOR AND WINE ALS D BE 25" DEEP UNO. D HAVE PLASTIC LAMINTE L(ING) ON ALL EXPOSED SI VALL CABINETS, UNO. N601 FOR TYPICAL RESTR BINETS PATIENTS HAVE AC BINETS PATIENTS HAVE AC D S DULED. SEE INTERIOR DR GLASS WINDOW IN TRIAGE UGH WINDOW NTERIOR DRAWINGS FOR MODEL D DETAIL SEE 3/AE515 NTERIOR DRAWINGS FOR I DUNTING DETAIL SEE 6/AE5 DESK 0 1'-4" A A A A A A A A A A A A A	CONTRACTOR MOUNTING ATES LS OF STALLED UNO. OR WALLS, D CASEWORK. CABINET DOW SOFFIT, UNO. DES AND OOM WALL CCESS TO AWINGS ROOMS MODEL 15 2'-8" 5'-4" /8" = 1'-0" UBMISSION COMS ARKANSAS SAFFAIRS THCARE	
PECT THE EXACT VA OR O DO2 FOR THE 'EQUIPMENT MOUNTING LEGEND INDIO AND OFFSETS FROM WAL TACCESSORIES TO BE IN S FOR FINISH SCHEDULE F OORS, COUNTERTOPS AN 511 & AE512 FOR TYPICAL S RIES FOR DOOR AND WINE ALS D BE 25" DEEP UNO. D HAVE PLASTIC LAMINTE L(ING) ON ALL EXPOSED SI VALL CABINETS, UNO. N601 FOR TYPICAL RESTR BINETS PATIENTS HAVE AC BINETS PATIENTS HAVE AC BINETS PATIENTS HAVE AC DULED. SEE INTERIOR DR GLASS WINDOW IN TRIAGE UGH WINDOW NTERIOR DRAWINGS FOR MODEL D DETAIL SEE 3/AE515 NTERIOR DRAWINGS FOR MODEL D DETAIL SEE 6/AE5 DESK 0 1'-4" CENTRAL VETERAL DETAIL SEE 3/AE515 NTERIOR DRAWINGS FOR IN DUNTING DETAIL SEE 6/AE5 DESK 0 1'-4" CENTRAL VETERAL DETAIL SEE 3/AE515 NETRIOR DRAWINGS FOR IN DUNTING DETAIL SEE 6/AE5 DESK	CONTRACTOR MOUNTING ATES LS OF STALLED UNO. OR WALLS, D CASEWORK. CABINET DOW SOFFIT, UNO. DES AND OOM WALL CCESS TO AWINGS ROOMS MODEL 15 2'-8" 5'-4" /8" = 1'-0" UBMISSION COMS ARKANSAS SAFFAIRS THCARE	



1		
	JSN ACQ/INS ASSIGNMENT	
	VV	
I; WALL MNTD	VV	
)	VV	
		А
	VV VV	
	VV VV	
	VV	
NEL MONITOR	VV VV	
	VV VV VV	
	VV VV	
	VV	
ULE	JSN ACQ/INS	в
	ASSIGNMENT	
CE MOUNTED	VV	
	VV	
ES		
NTED EQUIPMENT IS FOR RE EPECT THE EXACT VA OR CO		
D. 002 FOR THE 'EQUIPMENT M		
MOUNTING LEGEND INDICA AND OFFSETS FROM WALL ACCESSORIES TO BE INS	S OF	
S FOR FINISH SCHEDULE FO OORS, COUNTERTOPS AND	,	
E511 & AE512 FOR TYPICAL C S	CABINET	
RIES FOR DOOR AND WINDO	OW	С
O BE 25" DEEP UNO. O HAVE PLASTIC LAMINTE S		
L(ING) ON ALL EXPOSED SID VALL CABINETS, UNO.		
N601 FOR TYPICAL RESTRO		
<u> </u>		
S SK		
ERIOR DRAWINGS FOR MOD	EL TYPE &	
ETAIL SEE 2/AE515 JLED. SEE INTERIOR DRAWII	NGS	
N DRAWINGS FOR MODEL TYI EE 3/AE515	PE & FINISH.	
EE 3/AESTS ERIOR DRAWINGS FOR MOD ETAIL SEE 6/AE515	EL TYPE &	
ND		D
IT INSTALLED		
VERNMENT FURNISHED / R INSTALLED		
NTRACTOR FURNISHED / R INSTALLED		
F A CUT THROUGH DESK,		
OP, OR WALL		
D NOTES		
TAG JMBER SET INDICATED		
IT IN INCHES BER SET INDICATES		E
I IN INCHES		
IR INDICATES CASEWORK SIGNATION (SEE SHEET CASEWORK DETAIL TYPES)		
,		
N DOCUMENTS SU	IBMISSION	
FULLY SPR		
er CENTRAL	ARKANSAS	
	S AFFAIRS HCARE	
	STEM	
412 Depa	artment of	
of 127	rans Affairs	



D

3

]
		JSN ACQ/INS ASSIGNMENT	
I; WALL MNTD		VV VV	
38H X 36W X 2	7D	VV	
)		VV	А
		VV	
		VV VV VV	
		vv	
NEL MONITOR		VV VV	
		VV	
TABLE		VV	
ULE			
		JSN ACQ/INS ASSIGNMENT	
)	VV	
		VV	В
ES			
	ENT IS FOR RE KACT VA OR CO		
002 FOR THE	'EQUIPMENT M .EGEND INDICA		
ET ACCESSOF	S FROM WALL	TALLED UNO.	
OORS, COUN	SCHEDULE FO TERTOPS AND FOR TYPICAL C	CASEWORK.	
S	OR AND WINDO		
AILS O BE 25" DEEF			
	TIC LAMINTE S . EXPOSED SID	,	
	PICAL RESTRO	OM WALL	С
BINETS PATIE	ENTS HAVE ACC	CESS TO	
S			
ETAIL SEE 2/A	NGS FOR MOD E515 ERIOR DRAWII		
EE 3/AE515	OR MODEL TYF NGS FOR MOD \E515		
IND			
VERNMENT F	URNISHED /		
VERNMENT F	URNISHED /		
R INSTALLED	URNISHED /		D
R INSTALLED	URNISHED /		
F A CUT THRC DP, OR WALL	OUGH DESK,		
ENT INDICATC	R		
D NOTES			
TAG			
JMBER SET IN IT IN INCHES			
BER SET INDI(1 IN INCHES IR INDICATES			
SIGNATION (SE			
			E
4"			
		BMISSION	
er		ARKANSAS	
Der	VETERAN	S AFFAIRS	
ber			
413	Depa	artment of	
of 127	Vete	artment of rans Affairs	
1			